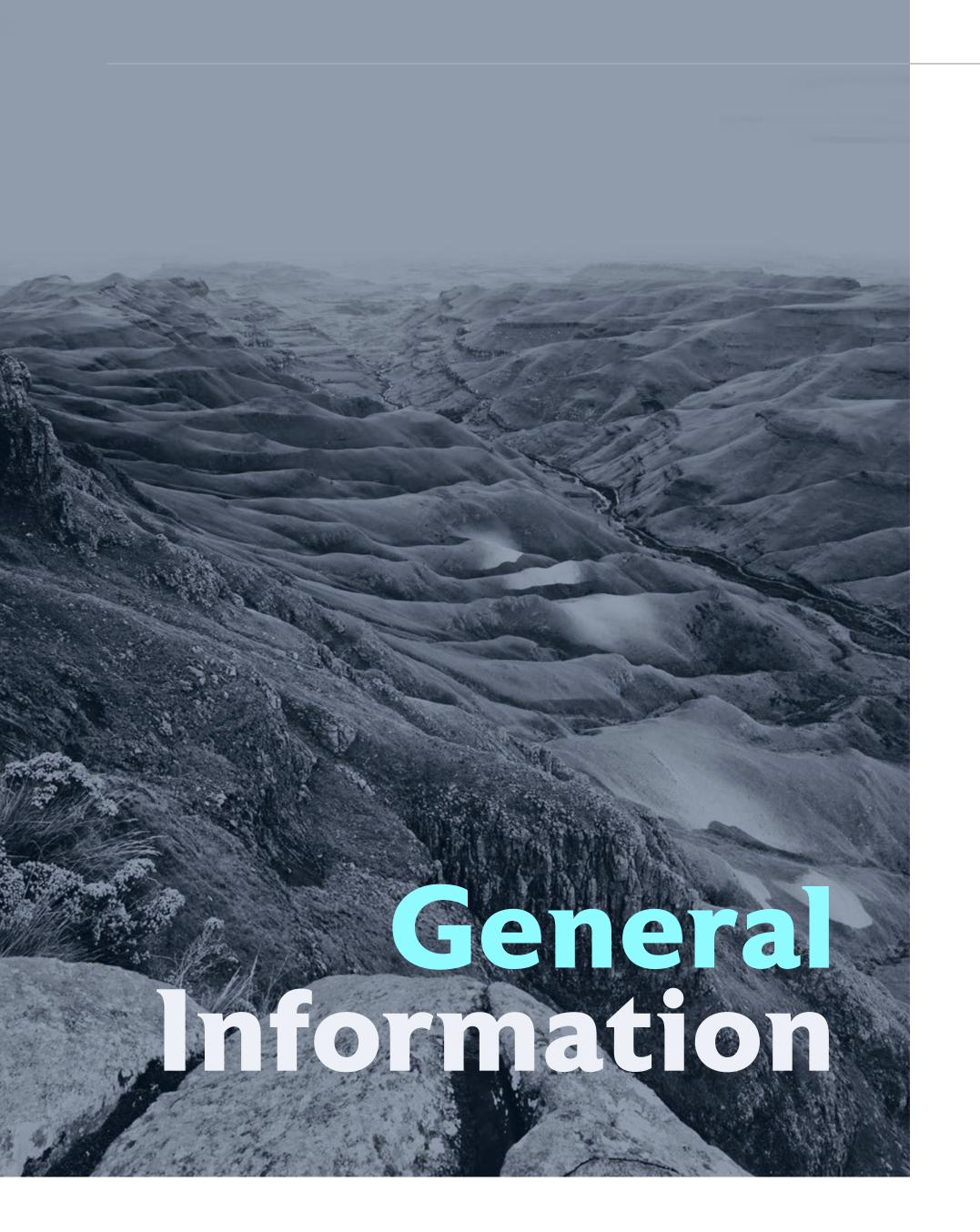
STANLIB Lesotho Unit Trust Fund

Annual Financial Statements for the year ended 31 December 2022

Issued 16 March 2023





Country o

Nature of

Directors

Managem

Trustees

Auditors

Issued

of incorporation and domicile	Lesotho
of business and principal activities	Collective Investment Scheme
s of the Management Company	K Mofelehetsi L Maema M Mantsoe Ntaopane J Mnisi M Sebolaoa M Mohapi P Mamathuba
ment company registered office	STANLIB Lesotho (Pty) Ltd Ground Floor, MGC Office Park Cnr Pope John Paul II, Mpilo Boulevard Maseru, Lesotho 100
5	Minet Lesotho Minet House, 4 Bowker Road, Maseru
5	Sheeran & Associates Chartered Accountants (Lesotho) No 1 Rosah Villa Katlehong Near Maseru Mall Pope John Paul II and Katlehong Road Maseru 16 March 2023



Contents

1



Management Company irectors

1. Incorporation

The principal activities of the fund are to invest in interest bearing instruments, unit trust and cash. There have been no material changes to the nature of the fund's business from the prior year.

The annual financial statements have been prepared in accordance with International Financial Reporting Standards and the requirements of the Central Bank of Lesotho (Collective Investment Schemes) Regulations, 2018. The accounting policies have been applied consistently compared to the prior year.

The fund recorded a net profit in net assets attributable to unitholders from operations after tax for the year ended December 31, 2022 of M 20,866,397. This represented an increase of 152% from the net increase in net assets attributable to unitholders from operations after tax of the prior year of M(31,250,209).

Fund investment income increased by 222% from M41,457,985 in the prior year to M38,145,685 for the year ended December 31, 2022.

The directors have pleasure in submitting their report on the annual financial statements of Lesotho Unit Trust Fund for the year ended December 31, 2022.

The fund was incorporated on 16 August 2001 and obtained its certificate to commence business on the same day.

The fund is domiciled in Lesotho where it is incorporated as an open ended fund by issuance of units under the Central Bank of Lesotho (Collective Investment Schemes) Regulations, 2018. The address of the registered office is set out on page 2.

2. Nature of business

Lesotho Unit Trust Fund was incorporated in Lesotho and The fund operates in Lesotho.

Review of financial results and activities

Fund cash flows from operating activities increased by 398% from M18,871,016 in the prior year to M56,296,133 for the year ended December 31, 2022.

4. Creation and cancellation of units

	2022	2021		
Authorised	Number o	of shares		
Class A	170,714,855	135,850,101		
	2022	2021	2022	20
	2022	2021		
Authorised	Μ	Μ	Num	ber of ur
Class A	65,914,262	14,293,020	34,864,754	7,504,6

Refer to note 5 of the annual financial statements for detail of the movement in units in issue and capital attributable to unitholders.

5. Income distributions to unitholders

The fund's income distributions policy is to distribute available income to unitholders as per trust deed in respect of each financial year. This is done bi-annually.

Distribution per unit of 220 cents per unit (cpu) was declared in Lesotho currency on June 30, 2022 and paid on July 4, 2022. This distribution equated to a total of M28,115,881 (2021: M28,180,011).

Distribution per unit of 6 cents per unit (cpu) was declared on December 31, 2022 in Lesotho currency in respect of the year ended December 31, 2022. The distribution was paid on January 4, 2023 to unitholders recorded in the register of the fund on December 31, 2022. The distribution equated to a total of M3,294,797 (2021: M7,828,210).

nits 669



6.

The directors are not aware of any material event which occurred after the reporting date and up to the date of this report which have an adjusting effect to the financial statement.

The annual financial statements have been prepared on the basis of accounting policies applicable to a going concern. This basis presumes that funds will be available to finance future operations and that the realisation of assets and settlement of liabilities, contingent obligations and commitments will occur in the ordinary course of business.

The directors believe that the fund has adequate financial resources to continue in operation for the foreseeable future and accordingly the annual financial statements have been prepared on a going concern basis. The directors have satisfied themselves that the fund is in a sound financial position and that it has access to sufficient cash facilities to meet its foreseeable cash requirements. The directors are not aware of any new material changes that may adversely impact the fund. The directors are also not aware of any material non-compliance with statutory or regulatory requirements or of any pending changes to legislation which may affect the fund.

Events after the reporting period

7. Going concern

8. Statement of disclosure to the fund's auditors

With respect to each person who is a director on the day that this report is approved:

- there is, so far as the person is aware, no relevant audit information of which the fund's auditors are unaware; and
- the person has taken all the steps that he/she ought to have taken as a director to be aware of any relevant audit information and to establish that the fund's auditors are aware of that information.

10. Terms of appointment of the auditors

Sheeran & Associates Chartered Accountants (Lesotho) were appointed as the fund's auditors at the board meeting held on August 27, 2022. Included in expenses for the year is the agreed auditors' remuneration of M134,918.

11. Date of authorisation for issue of financial statements

The annual financial statements have been authorised for issue by the directors on March 16, 2023. No authority was given to anyone to amend the annual financial statements after the date of issue.

Management Company Directors' Responsibilities and Approval

The directors of the management company are required in terms of the Central Bank of Lesotho (Collective Investment Schemes) Regulations, 2018 to maintain adequate accounting records and are responsible for the content and integrity of the annual financial statements and related financial information included in this report. It is their responsibility to ensure that the annual financial statements fairly present the state of affairs of the fund as at the end of the financial year and the results of its operations and cash flows for the period then ended, in conformity with International Financial Reporting Standards. The external auditors are engaged to express an independent opinion on the annual financial statements.

The annual financial statements are prepared in accordance with International Financial Reporting Standards and are based upon appropriate accounting policies consistently applied and supported by reasonable and prudent judgements and estimates.

The directors of the management company acknowledge that they are ultimately responsible for the system of internal financial control established by the company of the fund and place considerable importance on maintaining a strong control environment. To enable the directors to meet these responsibilities, the board of directors sets standards for internal control aimed at reducing the risk of error or loss in a cost effective manner. The standards include the proper delegation of responsibilities within a clearly defined framework, effective accounting procedures and adequate segregation of duties to ensure an acceptable level of risk. These controls are monitored throughout the management company and all employees are required to maintain the

highest ethical standards in ensuring the fund's business is conducted in a manner that in all reasonable circumstances is above reproach. The focus of risk management in the management company is on identifying, assessing, managing and monitoring all known forms of risk across the fund. While operating risk cannot be fully eliminated, the management company endeavours to minimise it by ensuring that appropriate infrastructure, controls, systems and ethical behaviour are applied and managed within predetermined procedures and constraints.

- STANLIB Lesotho (Pty) Ltd makes use of the Liberty Group Limited internal audit function which operates independently and unimpaired, and has unrestricted access to the Liberty Group Audit and Risk Committees, appraises, evaluates and, when necessary, recommends improvements in the systems of internal control and accounting practices; and
- The Audit and Risk Committees play an integral role in matters relating to financial and internal control, accounting policies, reporting and disclosure.

The directors of the management company are of the opinion, based on the information and explanations given by management, that the system of internal control provides reasonable assurance that the financial records may be relied on for the preparation of the annual financial statements. However, any system of internal financial control can provide only reasonable, and not absolute, assurance against material misstatement or loss.

The directors of the management company have reviewed the fund's financial position as at the December 31, 2022 and, in



The annual financial statements set out on pages 11 to 31, which have been prepared on the going concern basis, were approved by the board of directors on March 16, 2023 and were signed on their behalf by:

The felch disi

K Mofelehetsi

Lesotho

Thursday, 16 March 2023

light of this review and the current financial position, they are satisfied that the fund has or had access to adequate resources to continue in operational existence for the foreseeable future.

The external auditors are responsible for independently auditing and reporting on the fund's annual financial statements. The annual financial statements have been examined by the fund's external auditors and their report is presented on pages 6 to 8.

Approval of financial statements

M Mohapi

Ground Floor, MGC Office Park Cnr Pope John Paul II, Mpilo Boulevard Maseru

Independent Auditors Report

STANLIB LESOTHO

SHEERAN & Charlened accountants (Losotho)

Our opinion

Basis for opinion

our opision.

Independence

No 1 Rosah Villa Katlehong Near Masery Mail ASSOCIATES Pope John Paul I Katlehong Roed Pope John Paul II and Maseru

Postal Adoress Maseru 100 Lesotho

Telephone (00266) 2231 7169 Private Bag A420 Fax (G3 auto) (00266) 2232 7927 Email reception@sheeranandassociates.com

Independent auditor's report

To the members of Lesotho Unit Trust Fund

In our opinion, the financial statements present fairly, in all material respects, the financial position of STANLIB Lesotho Unit Trust Fund (the Fund) as at 31 December 2022, and its financial performance and its cash flows for the year then ended in accordance with International Financial Reporting Standards.

What we have audited

Lesotho Unit Trust Fund's financial statements set out on pages 10 to 34 comprise:

the statement of financial position as at 31 December 2022;

the statement of comprehensive income for the year then ended;

the statement of cash flows for the year then ended;

significant accounting policies and

the notes to the financial statements.

We conducted our audit in accordance with International Standards on Auditing (ISAs). Our responsibilities under those standards are further described in the Auditor's responsibilities for the audit of the financial statements section of our report.

We believe that the audit evidence we have obtained is sufficient and appropriate to provide a basis for

We are independent of the Fund in accordance with the International Ethics Standards Board for Accountants' Code of Ethics for Professional Accountants (IESBA Code). We have fulfilled our other cthical responsibilities in accordance with the IESBA Code.

Other information

The directors are responsible for the other information. The other information comprises the Fund Information page, Contents page, the Management Company Directors' Report on page 3 to 4, Management Company Directors' Responsibilities and Approval on page 5 and the Trustees' Report on page 9. Other information does not include the financial statements and our auditor's report thereon.

Our opinion on the financial statements does not cover the other information and we do not and will not express an audit opinion or any form of assurance conclusion thereon.

In connection with our audit of the financial statements, our responsibility is to read the other information identified above and, in doing so, consider whether the other information is materially inconsistent with the financial statements or our knowledge obtained in the audit, or otherwise appears to be materially misstated

If, based on the work we have performed, we conclude that there is a material misstatement of this other information, we are required to report that fact. We have nothing to report in this regard.

Responsibilities of Directors for the financial statements

Directors are responsible for the preparation and fair presentation of the financial statements in accordance with International Financial Reporting Standards, and for such internal control as Directors determine is necessary to enable the preparation of financial statements that are free from material misstatement, whether due to fraud or error.

In preparing the financial statements, Directors are responsible for assessing the Fund's ability to continue as a going concern, disclosing, as applicable, matters related to going concern and using the going concern basis of accounting unless Directors either intend to liquidate the Fund or to cease operations, or have no realistic alternative but to do so.

Auditor's responsibilities for the audit of the financial statements

Our objectives are to obtain reasonable assurance about whether the financial statements as a whole are free from material misstatement, whether due to fraud or error, and to issue an auditor's report that includes our opinion. Reasonable assurance is a high level of assurance, but is not a guarantee that an audit conducted in accordance with ISAs will always detect a material misstatement when it exists, Misstatements can arise from fraud or error and are considered material if, individually or in the aggregate, they could reasonably be expected to influence the economic decisions of users taken on the basis of these financial statements.

As part of an audit in accordance with ISAs, we exercise professional judgement and maintain professional scepticism throughout the audit. We also:

- · Identify and assess the risks of meterial misstatement of the financial statements, whether due to fraud or error, design and perform audit procedures responsive to those risks, and obtain audit evidence that is sufficient and appropriate to provide a basis for our opinion. The risk of not detecting a material misstatement resulting from fraud is higher than for one resulting from error, as fraud may involve collusion, forgery, intentional omissions, misrepresentations, or the override of internal control.
- Obtain an understanding of internal control relevant to the audit in order to design audit procedures that are appropriate in the circumstances, but not for the purpose of expressing an opinion on the effectiveness of the Fund's internal control.
- Evaluate the appropriateness of accounting policies used and the reasonableness of accounting estimates and related disclosures made by Directors.
- Conclude on the appropriateness of Directors' use of the going concern basis of accounting and, based on the audit evidence obtained, whether a material uncertainty exists related to events or conditions



that may cast significant doubt on the Fund's ability to continue as a going concern. If we conclude that a material uncertainty exists, we are required to draw attention in our auditor's report to the related disclosures in the financial statements or, if such disclosures are inadequate, to modify our opinion. Our conclusions are based on the audit evidence obtained up to the date of our auditor's report. However, future events or conditions may cause the Fund to cease to continue as a going concern.

• Evaluate the overall presentation, structure and content of the financial statements, including the disclosures, and whether the financial statements represent the underlying transactions and events in a manner that achieves fair presentation.

We communicate with Directors regarding, among other matters, the planned scope and timing of the audit and significant audit findings, including any significant deficiencies in internal control that we identify during our audit.

Sheever & ASSpiretes SHEERAN & ASSOCIATES Chartered Accountants (Lesotho)

Date: 16 March 2023

Trustee Report

STANLIB LESOTHO



Acr Global Network Correspondent

23 February 2023

The Registrar of the Collective Investment Schemes P O Box 1184 Maseru

Dear Sir/Madam,

REPORT OF THE TRUSTEE OF THE LESOTHO UNIT TRUST FUND TO THE REGISTAR OF THE COLLECTIVE INVESTMENT SCHEME

We have reviewed the books and records of the Lesotho Unit Trust Fund for the year ended 31st December 2022 with the objective of reporting on the compliance by the Management of the Trust with Sections 38, 39 and 40 of the Central Bank of Lesotho (Collective Investment Schemes) Regulations of 2018.

In terms of Section 38 of the same regulations, we have enquired into the administration of the scheme by the Management of the Trust in terms of observing the limitations imposed on the investment and borrowing powers.

We do review on monthly basis, by verification, the administration of the Collective Investment Scheme. We have observed from our review that:

- 1. The Fund has invested in Lesotho and Foreign based assets (i.e. outside Common Monetary Area) in accordance with the amended Trust Deed.
- 2. The Fund's valuation reports represent the market value of the Fund's investment.
- 3. The Fund is managed in accordance with the limitations on the investment and borrowing powers of Management Company as set out by the Collective Investment Scheme Regulations and the Trust Deed. However, the limits of investment as required by Section 5.7.1 (c) of the Trust Deed were not adhered to.
- 4. The Trust was without Loans or Borrowings at the end of December 2022.

It is our opinion that based on the information received; the Lesotho Unit Trust Fund was managed in accordance with the requirements of Sections 38, 39 and 40 of the Collective Investment Scheme Regulations of 2018.

Minet Lesotho (Pty) Ltd Trustees of Lesotho Unit Trust Fund

Retselisitsoe Leboela Chief Executive Officer

Cc: The Managing Director – STANLIB Lesotho

Minet Lesotho (Pty) Limited Risk Consultants and Insurance Brokers | Investment Consultants | Healthcare & Retirement Funding Consultants | Registration Number 169/10 | Authorised Financial Services Provider Minet House, 4 Bowker Road, Maseru, Lesotho | P O Box 993, Maseru, Lesotho, 0100

Risk. Reinsurance. People.

t +266 22 313 540 | f +266 22 310 033 | www.minet.com Directors: Mr J N O Onsando Chairman, Mr D M H J Schuurmans, Mr R D Kooijman, Mrs. L. Mohapeloa, Mr. J. Mawere, Mr R Leboela Chief Executive Officer, Mrs. T Mokela

Statement of Financial Position

STANLIB LESOTHO UNIT TRUST FUND

Assets **Current Asset** Financial asset Cash and cash **Total Assets**

Liabilities **Current Liabil** Trade and othe Distributions p **Total liabilitie** Net assets att

The accounting policies on pages 14 to 19 and the notes on pages 20 to 31 form an integral part of the annual financial statements.

		2022	20
	Note(s)	М	
ets			
ets at fair value through profit or loss	3	322,758,807	426,444,5
h equivalents	4	7,631,237	4,082,2
		330,390,044	430,526,7
oilities			
her payables	6	535,500	841,2
payable to unitholders		3,294,797	7,824,9
ies excluding net assets attributable to unitholders		3,830,297	8,666,2
ttributable to unitholders	5	326,559,747	421,860,5

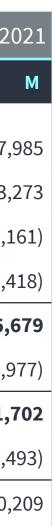


The accounting policies on pages 14 to 19 and the notes on pages 20 to 31 form an integral part of the annual financial statements.

Statement of Comprehensive Income

STANLIB LESOTHO UNIT TRUST FUND

		2022	20
	Note(s)	М	
Investmentincome	7	20 140 500	11 457 0
Investment income	I	38,148,500	41,457,9
Fair value gains/(losses) on financial assets		(22,671,516)	31,023,2
Other operating expense	8	(21,877)	(203,16
Operating expenses	9	(4,449,197)	(4,681,41
Operating Income (Loss) attributable to unitholders before distributions	9	11,005,910	67,596,6
Income distributions to unitholders	10	(31,410,678)	(36,004,97
Operating Income (Loss) attributable to unitholders before taxation		(20,404,768)	31,591,7
Withholding tax expense	12	(461,629)	(341,49
Increase (Decrease) in net assets attributable to unitholders from operations		(20,866,397)	31,250,2
•			



Statement of Cash Flows

STANLIB LESOTHO UNIT TRUST FUND

Cash flows from Cash (used in)/ Interest receive Dividends recei Net cash from

Cash flows from Gross creation Gross (cancella Income adjustr Distributions p Net cash (used

Total cash mov Cash and cash **Cash and cash**

		2022	2021
	Note(s)	М	М
rom operating activities			
)/generated from operations	13	(62,929,390)	(21,867,797)
ved		5,591,914	4,388,429
ceived		32,430,610	36,147,223
n operating activities	_	(24,906,866)	18,667,855
rom financing activities			
n of units	5	93,598,210	31,365,233
lations) of units	5	(27,683,948)	(17,072,213)
tments on creation and cancellation of units	5	(1,517,546)	101,185
paid to unitholders		(35,940,847)	(31,119,122)
ed in) financing activities	_	28,455,869	(16,724,917)
ovement for the year		3,549,003	1,942,938
h equivalents at the beginning of the year		4,082,234	2,139,296
sh equivalents at the end of the year	4	7,631,237	4,082,234

FUND INFORMATION

Lesotho Unit Trust Fund is a collective investments scheme incorporated and domiciled in Lesotho.

Lesotho Unit Trust Fund ("the Fund") is registered in terms of Central Bank of Lesotho (Collective Investment Schemes) Regulations, 2018 as set out in the Supplementary Portfolio Trust Deed.

The principal accounting policies applied in the preparation of these annual financial statements are set out below.

The annual financial statements have been prepared on the going concern basis in accordance with, and in compliance with, International Financial Reporting Standards ("IFRS") and IFRS Interpretations Committee, issued and effective at the time of preparing these annual financial statements and the Central Bank of Lesotho (Collective Investment Schemes) Regulations, 2018.

These financial statements comprise the statement of financial position as at December 31, 2022, the statement of comprehensive income, and the statement of cash flows for the year then ended, as well as the notes comprising of a summary of significant accounting policies and other explanatory notes.

The annual financial statements have been prepared on the historic cost basis, except for certain financial assets where the fund adopts the fair value basis of accounting and incorporates

Significant Accounting Policies

STANLIB LESOTHO UNIT TRUST FUND

STANLIB Lesotho (Pty) Ltd is the management company of the Scheme, the company is appointed by the scheme to manage the operations of the fund. Minet Lesotho is the Trustee.

1. Significant accounting policies

1.1 Basis of preparation

the principal accounting polices set out below. They are presented in Maloti, which is the fund's functional currency.

These accounting policies are consistent with the previous period, set out in International Financial Reporting Standards.

1.2 Financial instruments

Financial instruments held by the fund are classified in accordance with the provisions of IFRS 9 Financial Instruments. Broadly, the classification possibilities, which are adopted by the fund, as applicable, are as follows:

Financial assets which are equity instruments:

• Default at fair value through profit or loss;

Financial assets which are debt instruments:

• Amortised cost. This category applies only when the contractual terms of the instrument give rise, on specified dates, to cash flows that are solely payments of principal and interest on principal, and where the instrument is held under a business model whose objective is met by holding the instrument to collect contractual cash flows.

Financial assets that are classified as debt instruments include accrued interest income, dividend accrued, investment debtors, and cash and cash equivalents.

Financial liabilities:

- Amortised cost. Financial liabilities at amortised cost include distribution payables, investment creditors, accrued expenses and financial liabilities arising on redeemable units.
- Designated at fair value through profit or loss. This classification is applied when it eliminates or significantly reduces an accounting mismatch; the liability is a financial instruments managed on a fair value basis. This is the Net



assets attributable to unitholders, which is a puttable financial instrument arising on redeemable units and mandatory distributions of income.

Note 16 Financial instruments and risk management presents the financial instruments held by the fund base their specific classifications.

All regular way purchases or sales of financial assets are recognised and derecognised on a trade date basis. Regular way purchases or sales are purchases or sales of financial assets that require delivery of assets within time frame established by regulation or convention in the marketplace. It is a market practice that financial as are delivered on trade date, which is the confirmations date by the brokers and settled with the broker on trad date plus three days.

The specific accounting policies for the classification, recognition and measurement of each type of financial instrument held by the fund are presented below:

Investments in collective investment schemes (Unit trust)

Classification

Investments in unit trust instruments are presented in note 4. They are classified as designated at fair value through profit or loss. As an exception to this classification, the fund may make an irrevocable election, on an instrument by instrument basis, and on initial recognition, to designate certain investments in unit trust instruments as at fair value through other comprehensive income.

Recognition and measurement

Investments in unit trust instruments are recognised when the fund becomes a party to the contractual provision of the particular instrument. The investments are measured, at initial recognition, at fair value. Transaction cost are added to the initial carrying amount for those investments which are at fair value through profit or loss.

Investments in unit trust are subsequently measured at fair value with changes in fair value recognised in proloss. Details of the valuation policies and processes are presented in note 18.

Fair value gains or losses recognised on investments at fair value through profit or loss are included in Fair val gains (losses) on financial assets (note 4).

Dividends received and interest received on unit trust investments are recognised in profit or loss when the fu right to receive the dividends and interest is established and included in the statement of comprehensive inco unless the dividends or interest clearly represent a recovery of part of the cost of the investment. Dividends ar interest income on unit trust investments are included in investment income (note 8).

nd sed on	<i>Impairment</i> Investments in unit trust instruments are not subject to impairment provisions as the unit trust investments are held at fair value through profit or loss.
in the	<i>Derecognition</i> Refer to the "derecognition" section of the accounting policy for the policies and processes related to derecognition.
assets ade	The gains or losses which accumulated in capital attributable to unitholders for unit trust investments are at fair value through profit or loss on derecognition.
al	Financial assets at amortised cost <i>Classification</i> Financial assets at amortised cost, are classified as financial assets which are debts instruments subsequently measured at amortised cost.
	Financial assets at amortised cost comprise of trade and other receivables and cash and cash equivalents (note s
	They have been classified in this manner because their contractual terms give rise, on specified dates to cash flows that are solely payments of principal and interest on the principal outstanding, and the fund's business model is to collect the contractual cash flows on financial assets at amortised cost.
visions osts	Amounts due from investment debtors represent receivables for securities sold that have been contracted for bunnot yet settled on the statement of financial position. The investment debtors balance is held for collection by the fund.
ofit or alue	<i>Recognition and measurement</i> Financial assets at amortised cost which are trade and other receivables are recognised when the fund becomes a party to the contractual provisions of the trade and other receivables of the particular instrument. They are measured, at initial recognition, at fair value plus transaction costs, if any. They are subsequently measured at amortised cost using the effective interest rate method.
fund's come, and	Financial assets at amortised cost which are cash and cash equivalents comprise cash on hand and demand deposits, and other short-term highly liquid investments that are readily convertible to a known amount of cash and are subject to an insignificant risk of changes in value. These are initially measured at fair value and subsequently recorded at amortised cost.

e

e 5).

but the

es

The amortised cost is the amount recognised on the financial assets at amortised cost initially, minus principa repayments, plus cumulative amortisation (interest) using the effective interest method of any difference between the initial amount and the maturity amount, adjusted for any loss allowance.

The effective interest method is a method of calculating the amortised cost of a financial assets and of allocat interest income over the relevant period. The effective interest rate is the rate that exactly discounts estimated future cash repayments (including all fees and points paid or received that form an integral part of the effective interest rate, transaction costs and other premiums or discounts) through the expected life of the financial ass or (where appropriate) a shorter period, to the amortised cost of a financial asset.

Impairment

The fund recognises a loss allowance for expected credit losses on financial assets at amortised cost, excludin prepayments. The amount of expected credit losses is updated at each reporting date.

At each reporting date, the Fund measures the loss allowance on amounts due from broker or counterparty at an amount equal to the lifetime expected credit losses if the credit risk has increased significantly since initial recognition. If, at the reporting date, the credit risk has not increased significantly since initial recognition, the Fund measures the loss allowance at an amount equal to 12-month expected credit losses. Significant financi difficulties of the broker or counterparty, probability that the broker or counterparty will enter bankruptcy or financial reorganisation, and default in payments are all considered indicators that a loss allowance may be required.

If the credit risk increases to the point that it is considered to be credit impaired, interest income will be calculated based on the gross carrying amount adjusted for the loss allowance. A significant increase in credit risk is defined by management as any contractual payment which is more than 3 days past due. Any contractu payment which is more than 90 days past due is considered credit impaired.

Significant increase in credit risk

In assessing whether the credit risk on a financial assets at amortised cost or group of financial assets at amortised cost has increased significantly since initial recognition, the fund compares the risk of a default occurring as at the reporting date with the risk of a default occurring as at the date of initial recognition.

The fund considers both quantitative and qualitative information that is reasonable and supportable, includir historical experience and forward-looking information that is available without undue cost or effort. Forwardlooking information considered includes the future prospects of the industries in which the counterparties

bal	operate, obtained from economic expert reports, financial analysts, governmental bodies, relevant think-tanks and other similar organisations, as well as consideration of various external sources of actual and forecast economic information.
ating ed ive	Irrespective of the outcome of the above assessment, the credit risk on a financial assets at amortised cost is always presumed to have increased significantly since initial recognition if the contractual payments are more than 30 days past due, unless the fund has reasonable and supportable information that demonstrates otherwis
sset,	By contrast, if a financial assets at amortised cost is assessed to have a low credit risk at the reporting date, then is assumed that the credit risk has not increased significantly since initial recognition.
ing	The fund regularly monitors the effectiveness of the criteria used to identify whether there has been a significant increase in credit risk and revises them as appropriate to ensure that the criteria are capable of identifying significant increases in credit risk before the amount becomes past due.
at al ne cial r	Measurement and recognition of expected credit losses The counterparties base is diverse with significantly different loss patterns for different counterparties segments The fund aggregates counterparties segments which share similar credit risk characteristics for purposes of determining the credit loss allowance.
I	An impairment gain or loss is recognised in profit or loss with a corresponding adjustment to the carrying amoun of financial assets at amortised cost, through use of a loss allowance account. The impairment loss is included in impairment expenses in profit or loss as a movement in credit loss allowance.
lit tual	<i>Write off policy</i> The fund writes off a receivable when there is information indicating that the counterparty is in severe financial difficulty and there is no realistic prospect of recovery, e.g. when the counterparty has been placed under liquidation or has entered into bankruptcy proceedings. Receivables written off may still be subject to enforcement activities under the fund recovery procedures, taking into account legal advice where appropriate. Any recoveries made are recognised in profit or loss.
ling d-	<i>Credit risk</i> Details of credit risk are included in the trade and other receivables note and the financial instruments and risk management note (note 16).

ise.

en it

int

nts.

unt in

Derecognition

Refer to the derecognition section of the accounting policy for the policies and processes related to derecognition

Any gains or losses arising on the derecognition of trade and other receivables is included in profit or loss in the realised gains/(losses) on financial assets.

Financial liabilities at amortised cost

Classification

Financial liabilities at amortised cost comprise of distribution payables, investment creditors, accounts payables accrued expenses or provisions for expenses and financial liabilities arising on redeemable units.

Recognition and measurement

They are recognised when the fund becomes a party to the contractual provisions, and are measured, at initial recognition, at fair value plus transaction costs, if any. They are subsequently measured at amortised cost usin the effective interest method.

They are subsequently measured at amortised cost using the effective interest method.

The effective interest method is a method of calculating the amortised cost of a financial liability and of allocation interest expense over the relevant period. The effective interest rate is the rate that exactly discounts estimated future cash payments (including all fees and points paid or received that form an integral part of the effective interest rate, transaction costs and other premiums or discounts) through the expected life of the financial liability, or (where appropriate) a shorter period, to the amortised cost of a financial liability.

If financial liabilities at amortised contain a significant financing component, and the effective interest method results in the recognition of interest expense, then it is included in profit or loss in income distributions to unitholders (note 10).

Trade and other payables expose the Fund to liquidity risk and possibly to interest rate risk. Refer to note 16 fo details of risk exposure and management thereof.

Derecognition

Refer to the "derecognition" section of the accounting policy for the policies and processes related to derecogniti

Financial liabilities at fair value through profit or loss

Classification

Financial liabilities which are classified as financial liabilities at fair value through profit or loss are classified a

	such to avoid accounting mismatch.
on.	They are designated at fair value through profit or loss and consists of the Net assets attributable to unitholders, which is a puttable financial instrument arising on redeemable units and due to mandatory distributions of income
bles,	The Fund, does, from time to time, designate certain financial liabilities as at fair value through profit or loss. The reason for the designation is to reduce or significantly eliminate an accounting mismatch which would occur if the instruments were not classified as such; or if the instrument forms part of financial instruments which are managed and evaluated on a fair value basis in accordance with a documented fund mandate and in line with the fund trust deed.
al ing	Recognition and measurement Financial liabilities at fair value through profit or loss are recognised when the Fund becomes a party to the contractual provisions of the instrument. They are measured, at initial recognition and subsequently, at fair valu There are no transaction costs pertaining to unit in issue, the unitholders pay in advance for income accrued in the Fund to equalise income distributions when the Funds distributes to unitholders as per trust deed. This is recognised in retained income attributable to unitholders and is distributable to unitholders.
cating ced	Income paid on financial liabilities at fair value through profit or loss is included in income distributions to unitholders (note 10).
-	<i>Derecognition</i> Refer to the derecognition section of the accounting policy for the policies and processes related to derecognition.
od	The units in issue are redeemable instruments and are derecognised when the unitholders put back their units at the net asset value applicable at the time of repurchase.
for	Cash and cash equivalents Cash and cash equivalents are stated at carrying amount which is deemed to be fair value.
ition.	Derecognition Financial assets The fund derecognises a financial asset only when the contractual rights to the cash flows from the asset expire, or when it transfers the financial asset and substantially all the risks and rewards of ownership of the asset to another party. If the fund neither transfers nor retains substantially all the risks and rewards of ownership and
as	continues to control the transferred asset, the fund recognises its retained interest in the asset and an associated liability for amounts it may have to pay. If the fund retains substantially all the risks and rewards of ownership of

ne. he

the

lue.

e, ed

p of a

transferred financial asset, the fund continues to recognise the financial asset and also recognises a collatera borrowing for the proceeds received.

Financial liabilities

The fund derecognises financial liabilities when, and only when, the fund obligations are discharged, cancelled or they expire. The difference between the carrying amount of the financial liability derecognised and the consideration paid and payable, including any non-cash assets transferred or liabilities assumed, is recognised profit or loss.

Reclassification

Financial assets

The fund only reclassifies affected financial assets if there is a change in the business model for managing financial assets. If a reclassification is necessary, it is applied prospectively from the reclassification date. Any previously stated gains, losses or interest are not restated.

The reclassification date is the beginning of the first reporting period following the change in business model which necessitates a reclassification.

Financial liabilities

Financial liabilities are not reclassified.

1.3 Tax

Tax expenses

Under the current system of taxation in Lesotho, the fund is exempt from paying tax on income or capital gains that are distributed to unitholders to the extent that income is distributed to the unitholders. residual taxable income may be taxed in the portfolios. Both income and capital gains are taxed in the hands of the unitholder

Withholdings Tax is applicable. It is imposed on unitholders at a maximum rate of (0%) for residents and (25%) non residents on the receipt of dividends. The fund pays the gross dividends on distribution to the Manageme Company who is the regulated intermediary, who in turn withhold this tax based on the tax status of the unitholders. Where the fund is invested in instruments which incur foreign withholdings tax, the net dividend received and the withholdings tax is withheld by the relevant foreign jurisdiction.

Income from certain countries of origins other than Lesotho is subject to withholdings tax and income is recognised gross of the taxes and corresponding withholding tax is recognised as an expense in the same period in profit or loss or where such income is recognised.

alised	1.4 Fair value gains or losses on financial assets
led	Fair value gains or losses consists of realised gains or losses when financial assets are sold during the year and unrealised gains or losses on financial assets held at year end. Both realised and unrealised gains or losses are capital in nature and are not distributed to unitholders as part of net investment income attributable to unitholders during the year.
ed in	1.5 Critical accounting estimates and judgements in applying accounting policies
У	Significant accounting estimates and judgements have been applied in the annual financial statements of the Fund regarding level 3 fair value measurements on unlisted instruments. Level 1 and 2 investments at FVPL are measured at fair value based on quoted prices in active markets and do not require the use of judgement or estimates and level 3 are measured at fair value based on unobservable inputs and require the use of judgement or or estimates.
-	1.6 Creation and cancellations of units
el	The Management Company can purchase any number of units at the price calculated in accordance with the
	requirements of the Central Bank of Lesotho (Collective Investment Schemes) Regulations, 2018, as amended, and on the terms and conditions set forth in the Trust Deeds constituting the various funds. No preferential pric is granted to management company when units are being issued by the fund.
	Income not distributed is included in net assets attributed to unitholders.
ns e	Net assets attributable to unitholders are a residual interest after deducting other financial liabilities from financial assets. It is also classified as a liability due to nature of redeemable units at a holder's option and the fund must make distributions of income to unitholders.
ers. %) for ient d is	An adjustment to income arises on the creation and cancellation of units since the price of a unit includes accrued income and expenses. The income adjustment on creation or cancellation of units is recognised as part of the creation or redemption of unitholder interests and disclosed within the note of net assets attributable to participatory interest holders, when units on which it arises are either purchased or sold as these form part of the cash flow on unit transactions.
	1.7 Other payables
vi o ol	Provisions are recognised when the fund is priced as part of accruals of expected permissible expenses in the fund
riod	 a reliable estimate can be made of the obligation or expected expense.

ents

ice

art the

ld:

The amount of a provision is the present value of the expenditure expected to be required to settle the obligation

Where some or all of the expenditure required to settle a provision is expected to be reimbursed by another p the reimbursement shall be recognised when, and only when, it is virtually certain that reimbursement will be received if the entity settles the obligation. The reimbursement shall be treated as a separate asset. The amou recognised for the reimbursement shall not exceed the amount of the provision.

Provisions are not recognised for future operating losses.

Provisions are made for accrual of Audit fees, Manageent fees, Trustee fees, Custody fees, and Valuation fees unlisted equities. this is done in line with the fund's mandate and in line with pricing of units on a daily basis avoid prejudicing clients on spike on unit price if a liability or expense was to be recognised on one day when fall due.

1.8 Investment income

The Fund recognises investment income from the following major sources:

- Dividends from unlisted equities, unit trusts; and
- Interest on cash and cash equivalents and unit trusts

Dividend income is recognised when the fund's right to receive the payment has been established, normally being the exdividend date of the counterparty or unit trust distribution date.

Interest on cash and cash equivalents is accrued on a time-proportionate basis, by reference to the principal outstanding and at the effective interest rate applicable, which is the rate that exactly discounts estimated future cash receipts through the expected life of the financial asset to that asset's net carrying amount on ini recognition.

Interest on unit trusts is recognised when the underlying unit trust distributes which is the date when the fun right to receive the payment.

1.9 Other operating (expense)/income

Sundry (expense)/income are profits and losses due to adjustments of accruals and any rebate a fund receive during the year.

1.10 Expenses

Expenses are recognised in the statement of comprehensive income as incurred. These are operating expens and transactions fees as permissible as per Act and incured by the fund during the period. They comprises of:

ation. barty,	Audit fees, Bank charges, Trustees fees, Custody fees and Management fees, valuation fees and transaction fees incurred when trading financial instruments.
e	1.11 Financing costs
ount	All financing costs are recognised as an expense in the period in which they are incurred, this includes interest charged on overdraft within the limit as agreed with respective trustees.
	1.11 Income distributions to unitholders
of to they	Proposed distributions to unitholders are recognised in the statement of comprehensive income when they are appropriately authorised and no longer at the discretion of the Fund. This typically occurs when proposed distribution is approved by the Management Company. The distribution to unitholders is recognised as an expense in the statement of comprehensive income.

itial		
nd's		
ed		
ses		

2.1 Standards and interpretations effective and adopted in the current year

In the current year, the fund has adopted the following standards and interpretations that are effective for the current financial year and that are relevant to its operations:

IFRS 9

The effective date of the Fund is for years beginning on or after January 1, 2022.

The impact of the amendment is not material.

IAS 37 the contract.

These are both the incremental costs of fulfilling the contract as well as an allocation of other costs that relate directly to fulfilling contracts (for example depreciation allocation).

Notes to the Annual Financial Statements

STANLIB LESOTHO UNIT TRUST FUND

2. New Standards and Interpretations

Standard/ Interpretation:

Annual Improvement to IFRS Standards 2018-2020: Amendments to

The amendment concerns fees in the '10 per cent' test for derecognition of financial liabilities. Accordingly, in determining the relevant fees, only fees paid or received between the borrower and the lender are to be included.

The Fund has adopted the amendment for the first time in the 2022 annual financial statements.

Standard/ Interpretation:

Onerous Contracts - Cost of Fulfilling a Contract: Amendments to

The amendment defined the costs that are included in the cost of fulfilling a contract when determining the amount recognised as an onerous contract. It specifies that the cost of fulfilling a contract comprises the costs that relate directly to

The effective date of the Fund is for years beginning on or after January 1, 2022.

The Fund has adopted the amendment for the first time in the 2022 annual financial statements.

The impact of the amendment is not material.

2.2 Standards and interpretations issued but not yet effective

The Fund has chosen not to early adopt the following standards and interpretations, which have been published and are mandatory for the Fund's accounting periods beginning on or after January 1, 2023 or later periods:

Standard/Interpretation:

Disclosure of accounting policies: Amendments to IAS 1 and IFRS Practice Statement 2

IAS 1 was amended to require that only material accounting policy information shall be disclosed in the annual financial statements. The amendment will not result in changes to measurement or recognition of financial statement items, but management will undergo a review of accounting policies to ensure that only material accounting policy information is disclosed.

The effective date of the amendment is for years beginning on or after January 1, 2023.

The Fund is unable to reliably estimate the impact of the amendment on the annual financial statements.

Standard/Interpretation:

Definition of accounting estimates: Amendments to IAS 8 The definition of accounting estimates was amended so that accounting estimates are now defined as "monetary amounts"

in annual financial statements that are subject to measurement uncertainty."

The effective date of the amendment is for years beginning on or after January 1, 2023.

It is unlikely that the amendment will have a material impact on the Fund's annual financial statements.

3. Financial assets

Investments held by the Fund which are measured at fair value, are as follows:

	2022	2021
	М	М
- Financial assets at fair value through profit or loss -	322,758,807	426,444,564
Mandatorily at fair value through profit or loss		
Unlisted equties	-	161,753,847
Unit trusts	322,690,037	264,644,711
Interest receivable on unit trusts	68,770	46,006
-	322,758,807	426,444,564

Fair value information

Refer to note 17 Fair value information for details of valuation policies and processes.

4. Cash and cash equivalents

Cash and cash equivalents consist of:

M	Total cash and cash equivalents	7,631,237	4,082,2
2021	Interest accrued on cash	15,334	3,8
	Bank balances	7,615,903	4,078,3
		Μ	
ts.		2022	20

Credit quality of cash at bank and short term deposits, excluding cash on hand

The credit quality of cash at bank and short term deposits, excluding cash on hand that are neither past due nor impaired can be assessed by reference to external credit ratings (if available) or historical information about counterparty default rates:

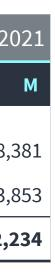
The regulatory ratings reported is the lowest rating assigned by a Rating Agency. (i.e. if more than 1 rating agency rates an issuer then the most conservative (lowest) rating is selected as the Stanlib rating.

A short-term obligation rated 'F1+' is rated in the highest category. The obligor's capacity to meet its financial commitments on the obligation is strong. Within this category, certain obligations are designated with a plus sign (+). This indicates that the obligor's capacity to meet its financial commitments on these obligations is extremely strong.

There is no credit risk on cash under custody because the trustees has high credit ratings.


	2022	20
	Μ	
Credit rating		
F1+	7,631,237	4,082,2











			of Trude and other pulyables		
	2022	2021		2022	202
	М	М		М	Ν
Unit class			Financial instruments: at amortised cost		
Class A	326,559,747	421,860,563	Accruals for audit fees	130,157	360,03
			Accruals for management fees	405,343	308,78
Reconciliation of number of shares issued:			Accruals for valuation fees	-	16,94
Reported as at 01 January 2022 (2021)	135,850,101	128,345,432		535,500	841,26
Units created during the year	49,425,653	16,188,940			
Units cancelled during the year	(14,560,899)	(8,684,271)	7. Investment Income		
As at 31 December	170,714,855	135,850,101		2022	202
Issued				M	Ν
Reported as at 01 January 2022 (2021)	421,860,563	376,669,311			
Units created during the year	93,598,210	31,365,233	Investments in financial assets		
Units cancelled during the year	(27,683,948)	(17,072,213)	Interest income on cash and cash equivalents	125,976	922,33
Increase (Decrease) in net assets attributable to unitholders from			Interest income on financial assets at fair value through profit or loss	5,591,914	4,388,42
operations	(20,866,397)	31,250,209	Dividends income	32,430,610	36,147,22
Income adjustments on creation and cancellation of units	(1,682,679)	(165,133)	Total investment income	38,148,500	41,457,98
Adjustment on ring fenced unlisted-equity securities*	(138,666,002)	-			12,131,30
Undistributed Income adjustments	-	(186,844)	9 Other energting (evenes) (income		
As at 31 December	326,559,747	421,860,563	8. Other operating (expense)/income		

Net assets attributable to unitholders can be put back to the fund at any point in time. The units issued o not have a defined maturity date.

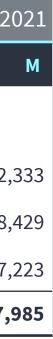
*Refer to note 17 Fair value information for details of adjustment on ring fenced unlisted-equity securities.

5. Net assets attributable to unitholders

6.	Trade	and	other	payables
----	-------	-----	-------	----------

00,505			
		2022	20
do		М	
	Sundry expense	(21,877)	(203,16
	Sundry expense	(21,011)	(2003)20







Sundry income consists of rebates.

Distributions rates used during the period were as follows: Sundry expense consists of valuation fees expense adjustments, audit fees accrual adjustments & trustee fees accrual adjustments.

9. Operating expenses

Operating Income attributable to unitholders before distributions for the year is stated after charging (crediting) the following, amongst others:

Total operating expenses	4,449,197	4,681,418					
Valuations fees		297,099	Class A	2,46%	2,59%		
Trustee and Custody fees	104,154	99,341		2022	2021		
Management fees	4,210,125	3,924,939	Class	2022	2021		
Audit fees	134,918	360,039	TER rates charged as at the	e 31 December 2022:			
Expenses by nature	М	М	Total Expense Ratio (TER) The TER is a standard measure used by the Collective Investment Scheme (CIS) i portfolios on a comparable basis. The TER includes management fees, audit fees fees and valuation fees.				
	2022	2021	Total Expanse Datio (TED)				

10. Income distributions to unitholders

	2022	2021	Repurchase price (Lisente)						
	М	М		2022	2022	2022	2021	2021	202
Class A Unitholders	31,410,678	36,004,977		Minimum	Maximum	Last price	Minimum	Maximum	Last price
			Class - A	185.29	216.31	192.94	189.06	218.56	214.3

The fund distributes on a bi-annual basis.

Month	Distribution per unit	2022	20
June	22.80	28,115,881	28,180,0
December	1.93	3,294,797	7,828,2
Total		31,410,678	36,004,9

lustry to illustrate costs of bank charges, custodian

11. Annual review of unit prices (Lisente per unit)

The following table indicates the fluctuations in the price of the scheme's units during the year under review:

2021),011 3,210 **1,977**

ice .4.31

12. Taxation

				(62,929,390)	(21,867,797
			Trade and other payables	385,797	(36,147,223
			Net movement in financial assets	(58,278,523)	(18,739,166
			Trade and other receivables		
			Changes in working capital:		
			Distributions to unitholders	22,671,516	36,004,97
			Fair value (gains) losses on financial assets	31,410,678	(30,575,45
			Interest income	(5,591,914)	(4,388,429
Withholding tax - current period	461,629	341,493	Dividends income	(32,430,610)	(36,147,22)
Current			Adjustments for:		
	М	М	Operating Income (loss) attributable to unitholders before taxation	(20,404,768)	31,591,70
	2022	2021		М	I
Major components of the tax expense				2022	202

13. Cash flows from/(used in) operating activities



14. Changes in liabilities arising from financing activities

Reconciliation of liabilities arising from financing activities - 2022

	Opening balance	Distributions to unitholders	Gross creation of units	Gross (cancellation) of units	Cash flows	Closir balan
Distributions payable to unitholders	7,824,966	31,410,678	-	-	(35,940,847)	3,294,79
Gross creation and cancellation of units	14,293,020	-	93,598,210	(27,683,948)	51,621,242	65,914,26
	22,117,986	31,410,678	93,598,210	(27,683,948)	15,680,395	69,209,05
Total liabilities from financing activities	22,117,986	31,410,678	93,598,210	(27,683,948)	15,680,395	69,209,05

Reconciliation of liabilities arising from financing activities - 2021

	Opening balance	Distributions to unitholders	Gross creation of units	Gross (cancellation) of units	Cash flows	Closir balan
Distributions payable to unitholders	2,939,110	36,004,977	-	-	(31,119,122)	7,824,96
Gross creation and cancellation of units	5,242,670	-	31,365,233	(17,072,213)	9,050,350	14,293,02
	8,181,780	36,004,977	31,365,233	(17,072,213)	(22,068,772)	22,117,98
Total liabilities from financing activities	8,181,780	36,004,977	31,365,233	(17,072,213)	(22,068,772)	22,117,98

osing ance 4,797 4,262 9,059 **9,059 9,059**

4,966 3,020 7,986 7**,986**

15. Related parties

Relationships			Categories of financial inst	rument	5			
Ultimate holding company	Standard Bank Group Limited		Categories of financial ass	ets				
Ultimate holding company of STANLIB Lesotho (Pty) Ltd	Liberty Holding Group				Fair value through profit or loss - mandatory	Amortised cost	Total	Fair valu
Holding company	STANLIB Lesotho (Pty) Ltd			Note(s)	М	М	М	M
	2022	2021	2022					
	М	М	Unlisted equities		322,690,037	-	322,690,037	322,690,03
Related party balances			Unit trusts		66,421	-	66,421	66,422
Amounts included in Trade receivable (Trade Payable)			Cash and cash equivalents	4	-	7,631,237	7,631,237	
regarding related parties STANLIB Lesotho (Pty) Ltd	(405,343)	(356,631)			322,756,458	7,631,237	330,387,695	322,756,458
Deleted we why two wee at a we			2021					
Related party transactions Administration fees paid to (received from) related parties			Unlisted equities		161,753,847	-	161,753,847	161,753,84
	4 210 125	2 024 020	Unit trusts		264,644,711	-	264,644,711	264,644,71
STANLIB Lesotho (Pty) Ltd	4,210,125	3,924,939	Interest receivable on unit trusts		46,006	-	46,006	46,00
			Cash and cash equivalents	4	-	4,082,234	4,082,234	
					426,444,564	4,082,234	430,526,798	426,444,564

16. Financial instruments and risk management





0,037 5,421 -,458

3,847 4,711 5,006 ,564

Categories of financial liabilities

		Fair value through profit or loss - mandatory	Amortised cost	Total	Fair value
	Note(s)	Μ	М	М	М
2022					
Trade and other payables	6	_	535,500	535,500	-
Net assets attributable to unitholders		326,556,932	-	326,556,932	326,556,932
Distributions payable to unitholders		-	3,294,797	3,294,797	-
		421,860,563	8,666,235	430,526,798	421,860,563
2021					
Trade and other payables	6	-	841,269	841,269	-
Net assets attributable to unitholders		421,860,563	-	421,860,563	421,860,563
Distributions payable to unitholders		-	7,824,966	7,824,966	-
		421,860,563	8,666,235	430,526,798	421,860,563

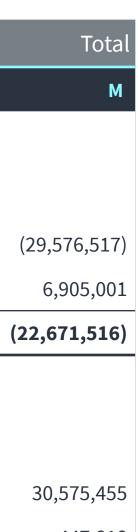
	Pre tax gains and losses on financial	instrum	ents
ir value	Gains and losses on financial assets		
М			Fair value through profit or loss - mandatory
		Note(s)	Μ
_	2022		
556,932	Recognised in profit or loss:		
_	Unrealised fair value gains on financial assets	9	(29,576,517)
860,563	Realised fair value gains on financial assets	9	6,905,001
	Net gains		(22,671,516)
	2021		
860,563	Recognised in profit or loss:		
000,000	Unrealised fair value gains on financial assets	9	30,575,455
-	Realised fair value gains on financial assets	9	447,818
860,563	Net (losses)		31,023,273

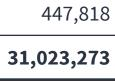
Dro tay gains and losses on financial instruments

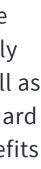
Capital risk management

The capital of the Fund is represented by the net assets attributable to holders of redeemable shares. The amount of net asset attributable to unitholders of redeemable shares can change significantly on a weekly basis, as the Fund is subject to regular creations and cancellations at the discretion of unitholders, as well as changes resulting from the Fund's performance. The Fund's objective when managing capital is to safeguard the Fund's ability to continue as a going concern in order to provide returns for unitholders, provide benefits for other stakeholders and maintain a strong capital base to support the development of the investment activities of the Fund.









Financial risk management

Overview

The Fund is exposed to the following risks from its use of financial instruments:

- Credit risk; •
- Liquidity risk; and
- Market risk (currency risk, interest rate risk and price risk).

Credit risk

In accordance with the Fund's policy, the Investment Manager monitors the Fund's liquidity position on a Credit risk is the risk of financial loss to the Fund if a counterparty to a financial instrument fails to meet its daily basis. contractual obligations. The table below analyses the fund's financial liabilities into relevant maturity groupings based on the The maximum exposure to credit risk is presented in the table below:

		2022			2021	
	Gross carrying amount	Credit loss allowance	Amortised cost / fair value	Gross carrying amount	Credit loss allowance	Amortised cost / fair value
Cash and cash equivalents	7,631,237	-	7,631,237	4,082,234	-	4,082,234

Liquidity risk

Liquidity risk is the risk that the fund will not be able to meet its financial obligations towards investors when they fall due. This is applicable to the fund, especially as unit holders are able to cancel units on a

daily basis. Prudent liquidity risk management implies maintaining sufficient cash and marketable securities. In order to manage the Fund's overall liquidity, the Fund also has the ability to withhold redemption requests for a period of no more than one month. Under extraordinary circumstances the Fund also has the ability to suspend redemptions if this is deemed to be in the best interest of all unit holders.

remaining period at the statement of financial position to the contractual maturity date. The amounts disclosed in the table are the contractual undiscounted cash flows. Balances due within 12 months equal their carrying balances as the impact of discounting is not significant.

	Note(s)	On demand Less than 1 year	Total	Carrying amount
2022				
Current liabilities				
Trade and other payables		535,500	535,500	535,500
Distributions payable to unitholders		3,294,797	3,294,797	3,294,797
Net assets attributable to unitholders	_	326,556,932	326,556,932	326,556,932
2021				
Current liabilities				
Trade and other payables	6	841,269	841,269	841,269
Distributions payable to unitholders		7,824,966	7,824,966	7,824,966
Net assets attributable to unitholders	_	421,860,563	421,860,563	421,860,563

.500

,932

.269 966 ,563

Interest rate risk

Interest rate risk is the risk that the value of a financial instrument will fluctuate due to changes in the market interest rates. Fluctuations in the interest rates affect the market value of these financial instruments.

Management ensures that exposures are in accordance with investment objectives and the trust deed.

The interest rate profile of interest bearing financial instruments at the end of the reporting period was as follows:

		Average effective interest rate	Average effective interest rate		Carı am
	Notes	2022	2021	2022	2
Assets					
Cash and cash equivalents	4	1.50 %	1.00 %	7,630,771	4,082

Variable rate instruments

Interest rate sensitivity analysis

Interest rate risk is the risk that the value of a financial instrument will fluctuate due to changes in the market interest rates. Fluctuations in the interest rates affect the market value of these financial instruments. The following analysis the sensitivity of interest rate changes and its impact to profit for the fund.

Fund

At 31 December 2022, if the interest rate on cash and cash equivalents had been 1.000% per annum (2021: 1.000%) higher or lower during the period, with all other variables held constant, profit or loss for the year would have been M 76,308 (2021: M 40,822) lower and M (76,308) (2021: M (40,822)) higher.

Price risk

Price risk sensitivity analysis

The fund is exposed to equity securities price risk because of investments held by the fund and classified on the statement of financial position at fair value through profit or loss. The fund is not exposed to commodity price risk. To manage its price risk arising from investments in equity securities and unit trusts, the fund diversifies its portfolio.

Diversification of the portfolio is done in accordance with the limits set by the fund.

rrying nount 2021

The table below summarises the impact of increases/decreases of the financial assets on the fund's posttax profit for the year and on equity. The analysis is based on the assumption that the equity indexes has increased/decreased by 5% with all other variables held constant and all the fund's equity instruments moved according to the historical correlation with the index:

		2022	2022	2021	20
82,234	Increase or decrease in rate	Increase	Decrease	Increase	Decrea
	Impact on profit or loss				
	Financial assets 5% (2021: 5 %)	16,137,940	(16,137,940)	21,322,228	(21,322,22

ase

228)

17. Fair value information			Level 3			2022	202.
Fair value hierarchy						M	M
The table below analyses assets and liabilities carried at fair value. The different levels are defined as follows: Level 1: Quoted unadjusted prices in active markets for identical assets or liabilities that the fund can accel at measurement date. Level 2: Inputs other than quoted prices included in level 1 that are observable for the asset or liability either directly or indirectly. Level 3: Unobservable inputs for the asset or liability. Level 1 2022 203 M							
Level 1: Quoted unadjusted prices in active markets for identical assets or liabilities that the fund can access at measurement date. Level 2: Inputs other than quoted prices included in level 1 that are observable for the asset or liability either directly or indirectly. Level 3: Unobservable inputs for the asset or liability. Level 3: Unobservable inputs for the asset or liability. Level 1 2022 2021 M M			Recurring fair value measurements Assets				
The table below analyses assets and liabilities carried at fair value. The different levels are defined as follows: Level 1: Quoted unadjusted prices in active markets for identical assets or liabilities that the fund can access at measurement date. Level 2: Inputs other than quoted prices included in level 1 that are observable for the asset or liability either directly or indirectly. Level 3: Unobservable inputs for the asset or liability. Level 1 2022 2021 M M Recurring fair value measurements M M			Financial assets at fair value through profit or loss - designated Unlisted equities			-	161,753,847
Level 3: Unobservable inputs for the asset or liability.			Total Financial assets at fair value through profit o	or loss - mandatory		-	161,753,84
Levels of fair value measurements			Reconciliation of assets and liabilities mea	asured at level 3			
Level 1	2022	2021					Unrealise
	М	М		Opening balance	Ring fenced*	Closing balance	gains (losses included iı profit (loss
Recurring fair value measurements							
Assets			2022				
Financial assets at fair value through profit or loss - mandatory			Assets Financial assets at fair value through profit or				
Unit trusts	322,690,037	264,644,711	loss - mandatory				
Interest receivable on unit trusts	66,421	46,006	Unlisted equities	161,753,847	161,753,847	-	
Total Financial assets at fair value through profit or loss - mandatory	322,756,458	264,690,717	Total	161,753,847	161,753,847	-	

*The objective to ring fenced unlisted-equity securities is to segregate illiquid assets from Lesotho Unit Trust Fund to Lesotho Unit Trust Retention Fund.







	Opening balance	Gains/losses recognised in profit or loss	Closing balance	Unrealised gains (losses) included in profit (loss)
2021				
Assets				
Financial assets at fair value through profit or loss - mandatory				
Unlisted equities	156,196,028	5,557,819	161,753,847	5,557,819
Total	156,196,028	5,557,819	161,753,847	5,557,819

The purpose for establishing Lesotho Unit Trust Retention Fund is to hold the remainder of the unlistedequity securities issued by Minet Lesotho (Pty) Ltd, Maluti Mountain Brewery (Pty) Ltd and Standard Lesotho Bank Ltd and continuing to use reasonable efforts to liquidate the unilisted-equity secutirities as soon as they are commercially practicable.

Allocation to each investor invested in Lesotho Unit Trust Fund shall have participatory interests in proportionate to the investor's statement in the Lesotho Unit Trust Fund on the date of approval of the supplemental deed of Lesotho Unit Trust Retention Fund.

18. Going concern

The annual financial statements have been prepared on the basis of accounting policies applicable to a going concern. This basis presumes that Funds will be available to finance future operations and that the realisation of assets and settlement of liabilities, contingent obligations and commitments will occur in the ordinary course of business.

The directors believe that the Fund has adequate financial resources to continue in operation for the foreseeable future and accordingly the annual financial statements have been prepared on a going concern basis. The directors have satisfied themselves that the Fund is in a sound financial position and that it has access to sufficient borrowing facilities to meet its foreseeable cash requirements. The directors are not aware of any new material changes that may adversely impact the Fund.

The director directors are also not aware of any material non-compliance with statutory or regulatory requirements or of any pending changes to legislation which may affect the Fund.

19. Operating segments

Operating segments are reported in a manner consistent with the internal reporting used by the chief operating decisionmaker.

The chief operating decision-maker, who is responsible for allocating resources and assessing performance of the operating segments, has been identified as the head of investments of the investment manager that makes strategic decisions.

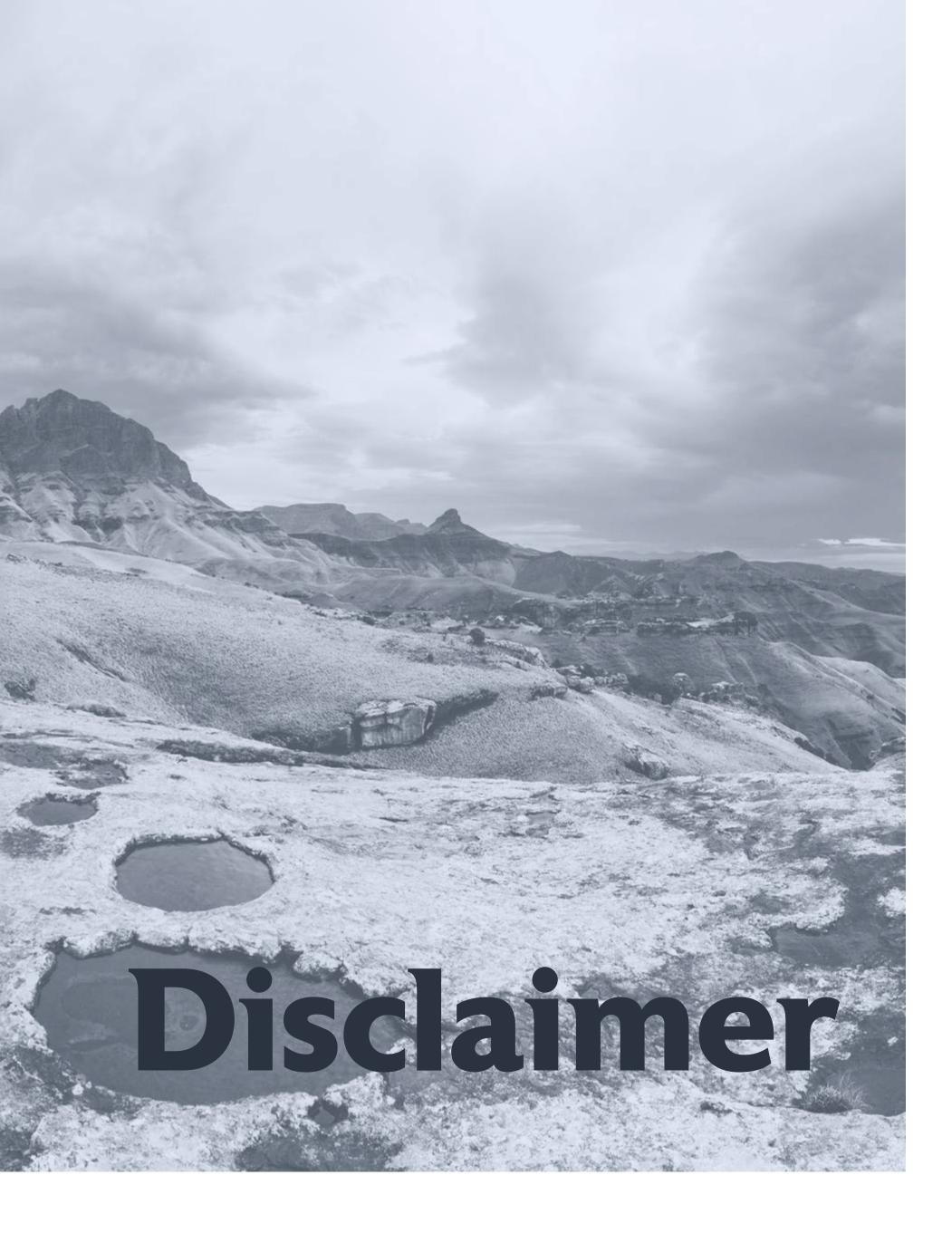
The head of investments is responsible for the Fund's entire portfolio and considers the Fund to have a single operating segment. Investments asset allocation decisions are based on a single, integrated investment strategy, and the Fund's performance is evaluated on an overall basis.

The internal reporting provided to the head of investments for the Fund's assets, liabilities and performance is prepared on a consistent basis with the measurement and recognition principles of IFRS.

The Fund has no assets classified as non-current assets.

21. Events after the reporting period

No events after the reporting period management has to report which have an adjusting effect to the financial statement.



The trustee of the Scheme is Minet Lesotho.

The investments of this portfolio are managed by the Asset Manager.

Prices are calculated and published on each working day; these prices are available on the Asset Manager's website (https://stanlib.com/lesotho/). This portfolio is valued at 15h00. Forward pricing is used. Investments and repurchases will receive the price of the same day if received prior to 15h00.

This portfolio is permitted to invest in foreign securities. Should the portfolio include any foreign securities these could expose the portfolio to any of the following risks: potential constraints on liquidity and the repatriation of funds; macroeconomic risks; political risks; foreign exchange risks; tax risks; settlement risks; and potential limitations on the availability of market information.

Contact Details of Trustees, Minet House 4 Bowker Road, Maseru, Lesotho. Telephone No. +266 22313540

STANLIB Lesotho (Pty) Ltd (Reg. No. 2001/40). A Financial Services Provider licensed under the Central Bank of Lesotho (Collective Investment Schemes) Regulations, 2018.

Collective Investment Schemes (CIS) are generally medium to long term investments. The value of participatory interests may go down as well as up and past performance is not necessarily a guide to future performance.

STANLIB Lesotho Collective Investment Scheme (the Scheme) is licenced, regulated and supervised by the Central Bank of Lesotho (the Registrar) under the Central Bank of Lesotho (Collective Investment Schemes) Regulations, 2018. The asset manager of the Scheme is STANLIB Lesotho (Pty) Ltd (the Asset Manager). The Asset Manager is licensed by the Registrar under the Central Bank of Lesotho (Collective Investment Schemes) Regulations, 2018. An investor has a right to choose an investment option, choosing any particular investment option does not guarantee any particular investment outcome.

Additional information including, but not limited to, brochures, application forms and annual or quarterly reports, can be obtained free of charge, from the Asset Manager and from the Asset Manager's website (https://stanlib.com/lesotho/). The collective investment scheme contract and prospectus may be inspected at the address of the Asset Manager provided.



STANLIB

STANLIB Lesotho (Pty) Ltd Ground Floor, MGC Office Park Cnr Pope John Paul II, Mpilo Boulevard Maseru, Lesotho 100

