

Country of incorporation and domicile	Lesotho	
Nature of business and principal activities	Collective Investment Scheme	
Directors of the Management Company	K Mofelehetsi	
	L Maema	
	M Mantsoe Ntaopane	
	J Mnisi	
	M Sebolaoa	
	M Mohapi	
	P Mamathuba	
Management company registered office	STANLIB Lesotho (Pty) Ltd Ground Floor, MGC Office Park	
	Cnr Pope John Paul II, Mpilo Boulevard Maseru, Lesotho	
	100	
Trustees	Minet Lesotho	
	Minet House, 4 Bowker Road, Maseru	
Auditors	Sheeran & Associates Chartered Accountants (Lesotho)	
	No 1 Rosah Villa	
	Katlehong Near Maseru Mall	
	Pope John Paul II and Katlehong Road Maseru	
Issued	16 March 2023	







The directors have pleasure in submitting their report on the annual financial statements of STANLIB Lesotho Money Market Fund for the year ended December 31, 2022.

### 1. Incorporation

The fund was incorporated on 14 January 2008 and obtained its certificate to commence business on the same day.

The fund is domiciled in Lesotho where it is incorporated as an open ended fund by issuance of units under the Central Bank of Lesotho (Collective Investment Schemes) Regulations, 2018. The address of the registered office is set out on page 2.

#### 2. Nature of business

STANLIB Lesotho Money Market Fund was incorporated in Lesotho and the fund operates in Lesotho. The principal activities of the fund are to invest in Interest bearing instruments, unit trust and cash.

There have been no material changes to the nature of the fund's business from the prior year.

### Review of financial results and activities

The annual financial statements have been prepared in accordance with International Financial Reporting Standards and the requirements of the Central Bank of Lesotho (Collective Investment Schemes) Regulations, 2018. The accounting policies have been applied consistently compared to the prior year.

The fund business model distributes all the operating income attributable to unitholders before distributions and excluding taxation that resulted in a increased by 145% from M29,572,818 in the prior year to M42,886,217 for the year ended 31 December 2022.

Fund investment income increased by 36% from M35,701,419 in the prior year to M48,612,935 for the year ended 31 December 2022.

Fund cash flows from operating activities increased by 572% from M(42,564,684) in the prior year to M200,869,877 for the year ended 31 December 2022.

### 4. Creation and cancellation of units

	2022	2021
Units in issue	Number of	shares
Class A	239,796,228	329,933,236
Class B1	474,072,665	506,421,261
Class B3	46,792,221	46,269,013

	2022	2021	2022	2021
Issued	M	М	Nu	mber of units
Class A	(90,137,008)	85,179,476	(90,137,008)	85,179,476
Class B1	(32,348,596)	15,425,907	(32,348,596)	15,425,907
Class B3	523,208	3,622,052	523,208	3,622,052
	(121,962,396)	104,227,435	(121,962,396)	104,227,435

Refer to note 5 of the annual financial statements for detail of the movement in units in issue and capital attributable to unitholders.

#### 5. Income distributions to unitholders

The fund's income distributions policy is to distribute available income to unitholders as per trust deed in respect of each financial year. this is done daily.

Distribution per unit of 1 cents per unit (cpu) was declared in Lesotho currency on June 30, 2022 and paid on July 4, 2022. This distribution equated to a total of M12,070,264 (2021: M16,972,147).

Distribution per unit of 1 cents per unit (cpu) was declared on December 31, 2022 in Lesotho currency in respect of the year





ended December 31, 2022. The was distribution paid on January 04, 2022 to unitholders recorded in the register of the fund on December 31, 2022.

### 6. Events after the reporting period

The directors are not aware of any material event which occurred after the reporting date and up to the date of this report which have an adjusting effect to the financial statement.

## 7. Going concern

The directors believe that the fund has adequate financial resources to continue in operation for the foreseeable future and accordingly the annual financial statements have been prepared on a going concern basis. The directors have satisfied themselves that the fund is in a sound financial position and that it has access to sufficient cash facilities to meet its foreseeable cash requirements. The directors are not aware of any new material changes that may adversely impact the fund. The directors are also not aware of any material non-compliance with statutory or regulatory requirements or of any pending changes to legislation which may affect the fund.

### 8. Statement of disclosure to the fund's auditors

With respect to each person who is a director on the day that this report is approved:

- there is, so far as the person is aware, no relevant audit information of which the fund's auditors are unaware; and
- the person has taken all the steps that he/she ought to have taken as a director to be aware of any relevant audit information and to establish that the fund's auditors are aware of that information.

### 9. Terms of appointment of the auditors

Sheeran & Associates Chartered Accountants (Lesotho) were appointed as the fund's auditors at the board meeting held on August 27, 2022. Included in expenses for the year is the agreed auditors' remuneration of M339,154.

### 10. Date of authorisation for issue of financial statements

The annual financial statements have been authorised for issue by the directors on March 16, 2023. No authority was given to anyone to amend the annual financial statements after the date of issue.



The directors of the management company are required in terms of the to maintain adequate accounting records and are responsible for the content and integrity of the annual financial statements and related financial information included in this report. It is their responsibility to ensure that the annual financial statements fairly present the state of affairs of the fund as at the end of the financial year and the results of its operations and cash flows for the period then ended, in conformity with International Financial Reporting Standards. The external auditors are engaged to express an independent opinion on the annual financial statements.

The annual financial statements are prepared in accordance with International Financial Reporting Standards and are based upon appropriate accounting policies consistently applied and supported by reasonable and prudent judgements and estimates.

The directors of the management company acknowledge that they are ultimately responsible for the system of internal financial control established by the company of the fund and place considerable importance on maintaining a strong control environment. To enable the directors to meet these responsibilities, the board of directors sets standards for internal control aimed at reducing the risk of error or loss in a cost effective manner. The standards include the proper delegation of responsibilities within a clearly defined framework, effective accounting procedures and adequate segregation of duties to ensure an acceptable level of risk. These controls are monitored throughout the management company and all employees are required to maintain the highest ethical standards in ensuring the fund's business is conducted in a manner that in all reasonable circumstances

is above reproach. The focus of risk management in the management company is on identifying, assessing, managing and monitoring all known forms of risk across the fund. While operating risk cannot be fully eliminated, the management company endeavours to minimise it by ensuring that appropriate infrastructure, controls, systems and ethical behaviour are applied and managed within predetermined procedures and constraints.

- STANLIB Lesotho (Pty) Ltd makes use of the Liberty Group Limited internal audit function which operates independently and unimpaired, and has unrestricted access to the Liberty Group Audit and Risk Committees, appraises, evaluates and, when necessary, recommends improvements in the systems of internal control and accounting practices; and
- The Audit and Risk Committees play an integral role in matters relating to financial and internal control, accounting policies, reporting and disclosure.

The directors of management company are of the opinion, based on the information and explanations given by management, that the system of internal control provides reasonable assurance that the financial records may be relied on for the preparation of the annual financial statements. However, any system of internal financial control can provide only reasonable, and not absolute, assurance against material misstatement or loss.

The directors of management company have reviewed the fund's financial position as at the 31 December 2022 and, in light of this review and the current financial position, they are satisfied that the fund has or had access to adequate resources to continue in operational existence for the foreseeable future.





The external auditors are responsible for independently auditing and reporting on the fund's annual financial statements. The annual financial statements have been examined by the fund's external auditors and their report is presented on pages 6 to 8.

The annual financial statements set out on pages 11 to 31, which have been prepared on the going concern basis, were approved by the board of directors on March 16, 2023 and were signed on their behalf by:

**Approval of financial statements** 

K Mofelehetsi

M Mohapi

Theleh dis

**Ground Floor, MGC Office Park** Cnr Pope John Paul II, Mpilo Boulevard Maseru Lesotho

Thursday, 16 March 2023

### SHEERAN & ASSOCIATES

No 1 Rosah Villa Kallehong Near Maseru Mall Pope John Paul II and Ketlehong Road

Postal Address Maseru 100

Telephone (00266) 2231 7169 Private Bag A420 Fax (G3 auto) (00266) 2232 7927

#### Independent auditor's report

To the members STANLIB Lesotho Money Market Fund

#### Report on the audit of the financial statements

#### Our opinion

In our opinion, the financial statements present fairly, in all material respects, the financial position of STANLIB Lesotho Money Market Fund (the Fund) as at 31 December 2022, and its financial performance and its cash flows for the year then ended in accordance with International Financial Reporting Standards.

#### What we have audited

STANLIB Lesotho Money Market Fund's financial statements set out on pages 10 to 32 comprise;

- the statement of financial position as at 31 December 2022;
- the statement of comprehensive income for the year then ended;
- · the statement of cash flows for the year then ended;
- significant accounting policies and
- the notes to the financial statements.

#### Basis for opinion

We conducted our audit in accordance with International Standards on Auditing (ISAs). Our responsibilities under those standards are further described in the Auditor's responsibilities for the audit of the financial statements section of our report.

We believe that the audit evidence we have obtained is sufficient and appropriate to provide a basis for

#### Independence

We are independent of the Fund in accordance with the International Ethics Standards Board for Accountants' Code of Ethics for Professional Accountants (IESBA Code). We have fulfilled our other ethical responsibilities in accordance with the IFSBA Code.

#### Other information

The directors are responsible for the other information. The other information comprises the Fund Information page, Contents page, the Management Company Directors' Report on page 3 to 4. Management Company Directors' Responsibilities and Approval on page 5 and the Trustees' Report on page 9. Other information does not include the financial statements and our auditor's report thereon.

Our opinion on the financial statements does not cover the other information and we do not and will not express an audit opinion or any form of assurance conclusion thereon.

In connection with our audit of the financial statements, our responsibility is to read the other information identified above and, in doing so, consider whether the other information is materially inconsistent with the financial statements or our knowledge obtained in the audit, or otherwise appears to be materially misstated.

If, based on the work we have performed, we conclude that there is a material misstatement of this other information, we are required to report that fact. We have nothing to report in this regard.

#### Responsibilities of Directors for the financial statements

Directors are responsible for the preparation and fair presentation of the financial statements in accordance with International Financial Reporting Standards, and for such internal control as Directors determine is necessary to enable the preparation of financial statements that are free from material misstatement, whether due to fraud or error.


In preparing the financial statements, Directors are responsible for assessing the Fund's ability to continue as a going concern, disclosing, as applicable, matters related to going concern and using the going concern basis of accounting unless Directors either intend to liquidate the Fund or to cease operations, or have no realistic alternative but to do so.

#### Auditor's responsibilities for the audit of the financial statements

Our objectives are to obtain reasonable assurance about whether the financial statements as a whole are free from material misstatement, whether due to fraud or error, and to issue an auditor's report that includes our opinion. Reasonable assurance is a high level of assurance, but is not a guarantee that an audit conducted in accordance with ISAs will always detect a material misstatement when it exists. Misstatements can arise from fraud or error and are considered material if, individually or in the aggregate, they could reasonably be expected to influence the economic decisions of users taken on the basis of these financial statements.

As part of an audit in accordance with ISAs, we exercise professional judgement and maintain professional scepticism throughout the audit. We also:

- . Identify and assess the risks of material misstatement of the financial statements, whether due to fraud or error, design and perform audit procedures responsive to those risks, and obtain audit evidence that is sufficient and appropriate to provide a basis for our opinion. The risk of not detecting a material misstatement resulting from fraud is higher than for one resulting from error, as fraud may involve collusion, forgery, intentional omissions, misrepresentations, or the override of internal
- Obtain an understanding of internal control relevant to the audit in order to design audit procedures that are appropriate in the circumstances, but not for the purpose of expressing an opinion on the effectiveness of the Fund's internal control.
- Evaluate the appropriateness of accounting policies used and the reasonableness of accounting estimates and related disclosures made by Directors.
- Conclude on the appropriateness of Directors' use of the going concern basis of accounting and, based on the audit evidence obtained, whether a material uncertainty exists related to events or conditions



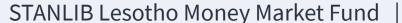
## STANLIB Lesotho Money Market Fund | Annual Financial Statements | 2022 9

- Conclude on the appropriateness of the directors' use of the going concern basis of accounting and, based on the audit evidence obtained, whether a material uncertainty exists related to events or conditions that may east significant doubt on the Fund's ability to continue as a going concern. If we conclude that a material uncertainty exists, we are required to draw attention in our auditor's report to the related disclosures in the financial statements or, if such disclosures are inadequate, to modify our opinion. Our conclusions are based on the audit evidence obtained up to the date of our auditor's report. However, future events or conditions may cause the Fund to cease to continue as a going concern.
- Evaluate the overall presentation, structure and content of the financial statements, including the
  disclosures, and whether the financial statements represent the underlying transactions and events in
  a manner that achieves fair presentation.

We communicate with the directors regarding, among other matters, the planned scope and timing of the audit and significant audit findings, including any significant deficiencies in internal control that we identify during our audit.

SHEERAN & ASSOCIATES
Chartered Accountants (Lesotho)

Date: 16 March 2023









23 February 2023

The Registrar of the Collective Investment Schemes The Central Bank of Lesotho P O Box 1184 Maseru Lesotho

Dear Sir/Madam,

#### REPORT OF THE TRUSTEE OF THE STANLIB LESOTHO MONEY MARKET FUND TO THE REGISTAR OF THE COLLECTIVE INVESTMENT SCHEME

We have reviewed the books and records of the STANLIB Lesotho Money Market Fund for the year ended 31st December 2022 with the objective of reporting on the compliance by the Management of the Trust with Sections 38, 39 and 40 of the Central Bank of Lesotho (Collective Investment Schemes) Regulations of 2018.

In terms of Section 38 of the same regulations, we have enquired into the administration of the scheme by the Management of the Trust in terms of observing the limitations imposed on the investment and borrowing powers.

We do review on monthly basis, by verification, the administration of the Collective Investment

It is therefore our opinion that based on the information received; STANLIB Lesotho Management Company conducted the investment scheme in accordance with the requirements of Sections 38, 39 and 40 of the Collective Investment Scheme Regulations of 2018.

Minet Lesotho (Pty) Ltd Trustees of STANLIB Lesotho Money Market Fund

Retselisitsoe Leboela **Chief Executive Officer** 

Cc: The Managing Director - STANLIB Lesotho

Minet Lesotho (Pty) Limited Risk Consultants and Insurance Brokers | Investment Consultants | Healthcare & Retirement Funding Consultants | Registration Number 169/10 | Authorised Financial Minet House, 4 Bowker Road, Maseru, Lesotho | P O Box 993, Maseru, Lesotho, 0100 t +266 22 313 540 | f +266 22 310 033 | www.minet.com Directors: Mr J N O Onsando Chairman, Mr D M H J Schuurmans, Mr R D Kooijman, Mrs. L. Mohapeloa,

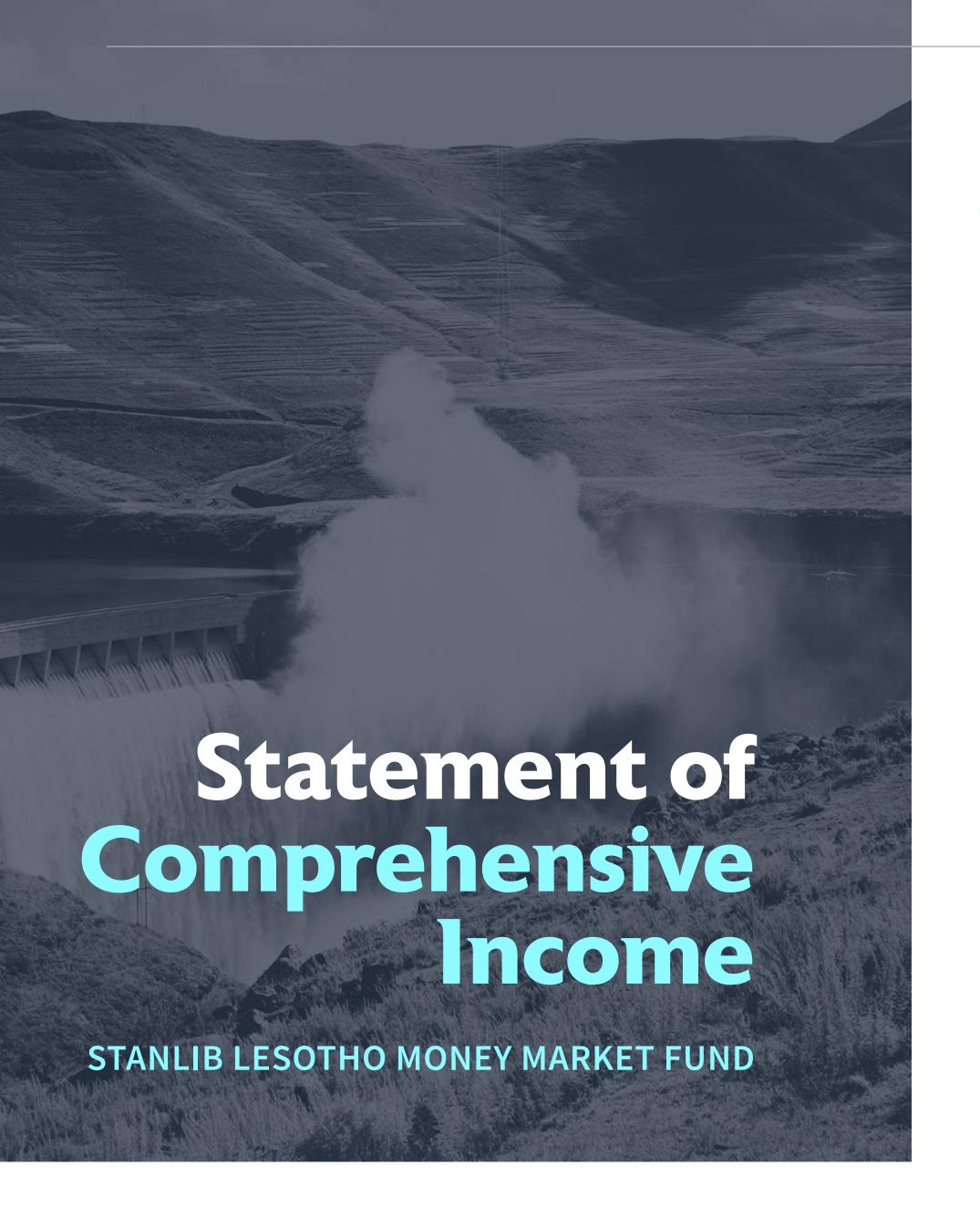
Mr. J. Mawere, Mr R Leboela Chief Executive Officer, Mrs. T Mokela

Risk. Reinsurance. People.



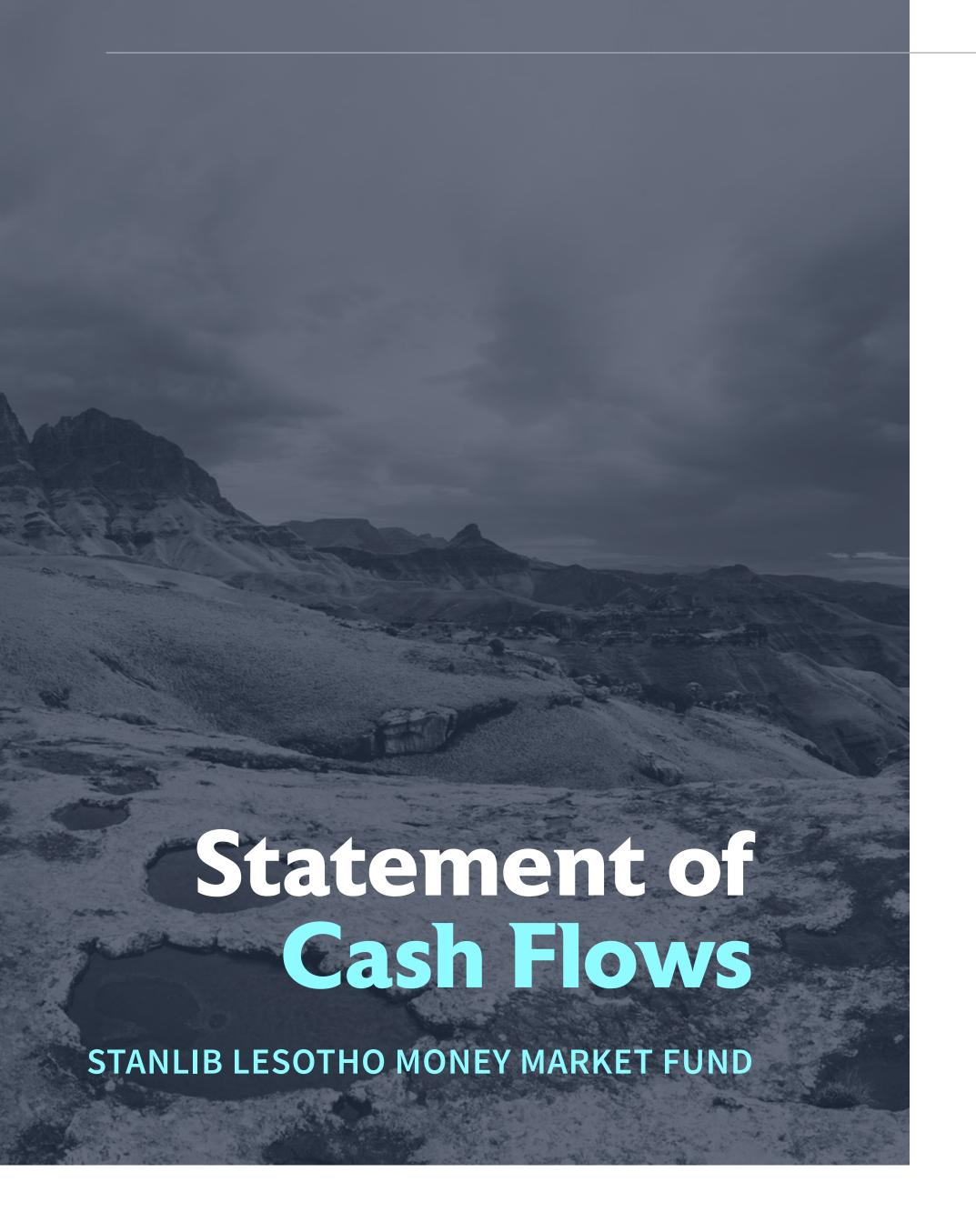
		2022	2021
	Note(s)	М	М
Assets			
Current Assets			
Financial assets at fair value through other comprehensive income	3	687,427,554	845,736,674
Cash and cash equivalents	5	78,848,655	40,946,586
Total Assets		766,276,209	886,683,260
Liabilities			
Current Liabilities			
Trade and other payables	7	1,004,290	1,289,262
Distributions payable to unitholders		4,670,690	2,802,439
Total liabilities excluding net assets attributable to unitholders		5,674,980	4,091,701
Net assets attributable to unitholders	6	760,601,229	882,591,559

The accounting policies on pages 14 to 19 and the notes on pages 20 to 31 form an integral part of the annual financial statements.

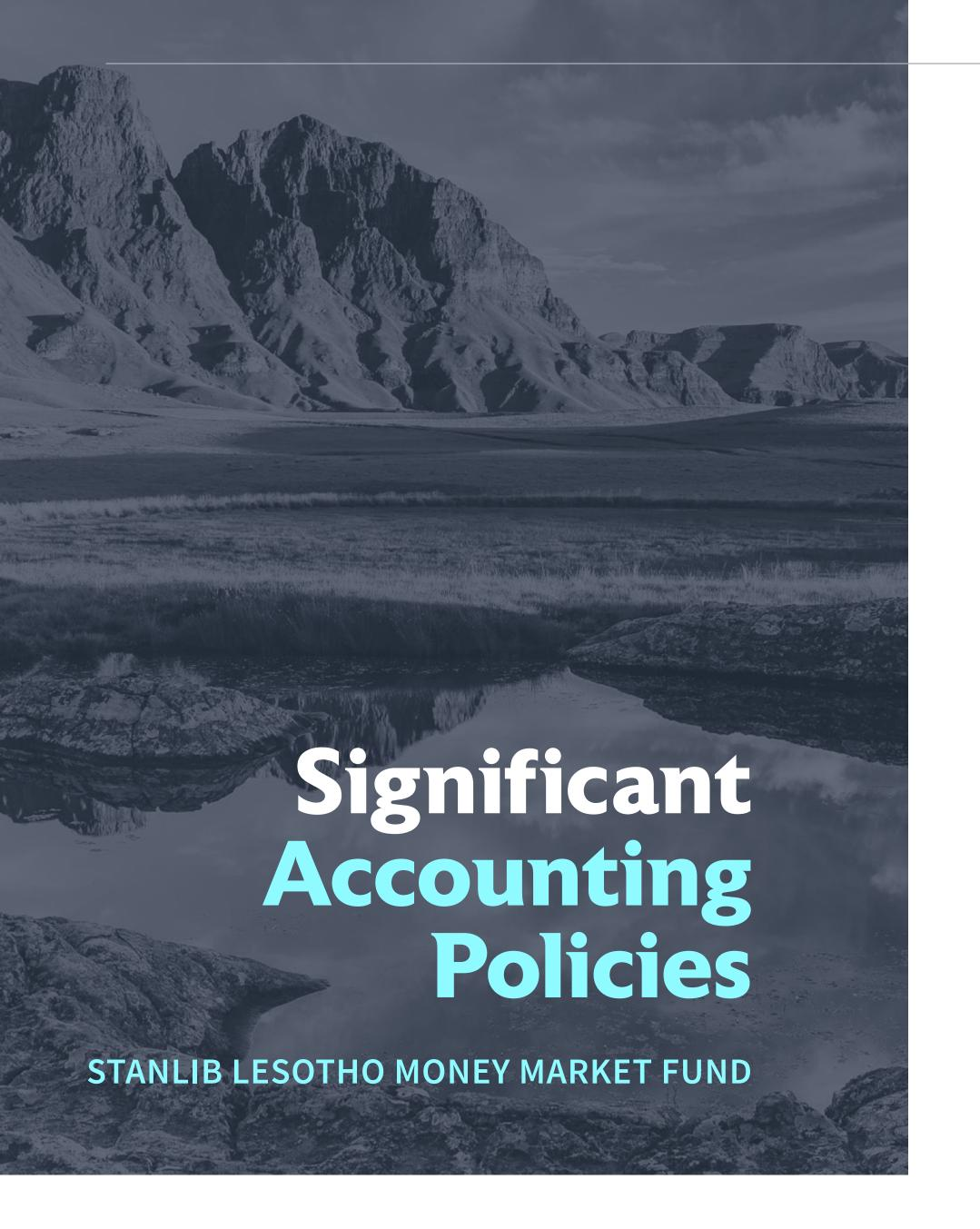


		2022	2021
	Note(s)	М	М
Investment income	8	48,612,935	35,701,419
Other operating income	9	347,976	-
Operating expenses	11	(6,074,693)	(6,128,601)
Operating income attributable to unitholders before distributions	11	42,886,218	29,572,818
Income distributions to unitholders	12	(42,873,662)	(29,277,153)
Operating income attributable to unitholders before taxation	_	12,556	295,665
Withholding taxes expense	14	(12,556)	(295,665)
Increase/(Decrease) in net assets attributable to unitholders from operations	_	-	-
Other comprehensive income:			
Items that will not be reclassified to profit or loss:			
Fair value (losses) on financial assets at other comprehensive income	10	(27,933)	(30,935)
Total comprehensive (loss) for the year	_	(27,933)	(30,935)

The accounting policies on pages 14 to 19 and the notes on pages 20 to 31 form an integral part of the annual financial statements.



		2022	2021
	Note(s)	М	М
Cash flows from operating activities			
Cash (used in) operations	15	153,220,204	(77,951,649)
Interest received		47,649,673	35,386,965
Net cash (used in) operating activities		200,869,877	(42,564,684)
Cash flows from financing activities			
Gross creation of units	6	714,030,167	726,521,066
Gross (cancellations) of units	6	(835,992,564)	(622,293,630)
Distributions paid to unitholders		(41,005,411)	(28,847,498)
Net cash from financing activities		(162,967,808)	75,379,938
Total cash movement for the year		37,902,069	32,815,254
Cash and cash equivalents at the beginning of the year		40,946,586	8,131,332
Cash and cash equivalents at the end of the year	5	78,848,655	40,946,586



#### **FUND INFORMATION**

STANLIB Lesotho Money Market Fund is a collective investments scheme incorporated and domiciled in Lesotho.

STANLIB Lesotho Money Market Fund ("the Fund") is registered in terms of Central Bank of Lesotho (Collective Investment Schemes) Regulations, 2018 as set out in the Supplementary Portfolio Trust Deed.

STANLIB Lesotho (Pty) Ltd is the management company of the Scheme, the company is appointed by the scheme to manage the operations of the fund. Minet Lesotho is the Trustee.

### 1. Significant accounting policies

The principal accounting policies applied in the preparation of these annual financial statements are set out below.

### 1.1 Basis of preparation

The annual financial statements have been prepared on the going concern basis in accordance with, and in compliance with, International Financial Reporting Standards ("IFRS") and IFRS Interpretations Committee, issued and effective at the time of preparing these annual financial statements and the Central Bank of Lesotho (Collective Investment Schemes) Regulations, 2018.

These financial statements comprise the statement of financial position as at December 31, 2022, the statement of comprehensive income, and the statement of cash flows for the year then ended, as well as the notes comprising of a summary of significant accounting policies and other explanatory notes.

The annual financial statements have been prepared on the historic cost basis, except for certain financial assets where the fund adopts the fair value basis of accounting and incorporates the principal accounting polices set out below. They are presented in Maloti, which is the fund's functional currency.

#### 1.2 Financial instruments

Financial instruments held by the fund are classified in accordance with the provisions of IFRS 9 Financial Instruments. Broadly, the classification possibilities, which are adopted by the fund, as applicable, are as follows:

### **Financial assets which are equity instruments:**

• Designated as at fair value through other comprehensive income.

#### Financial assets which are debt instruments:

- Amortised cost. This category applies only when the contractual terms of the instrument give rise, on specified dates, to cash flows that are solely payments of principal and interest on principal, and where the instrument is held under a business model whose objective is met by holding the instrument to collect contractual cash flows.
- Designated at fair value through other comprehensive income. This applies to investments in the exchange - traded and interest bearing instruments, commercial paper, Treasury bills and money markets. The financial instruments are managed and performance is evaluated on fait value basis in accordance with the fund's investment mandate and are managed accordingly by the nominated asset manager.

Financial assets that are classified as debt instruments at amortised cost include accrued interest income, investment debtors, rebates and cash and cash equivalents.

#### **Financial liabilities:**

- · Amortised cost. Financial liabilities at amortised cost include distribution payables, investment creditors, accrued expenses and financial liabilities arising on redeemable units.
- Designated at fair value through profit or loss. This classification is applied when it eliminates or significantly reduces an accounting mismatch; the liability is a financial instruments managed on a fair value basis. This is the Net assets attrbutable to unitholders, which is a puttable financial instrument arising on redeemable units and mandatory distributions of income.

Note 18 Financial instruments and risk management presents the financial instruments held by the fund based on their specific classifications.

All regular way purchases or sales of financial assets are recognised and derecognised on a trade date basis. Regular way purchases or sales are purchases or sales of financial assets that require delivery of assets within the time frame established by regulation or convention in the marketplace. It is a market practice that financial assets are delivered on trade date, which is the confirmations date by the brokers and settled with the broker on trade date plus three days.

The specific accounting policies for the classification, recognition and measurement of each type of financial instrument held by the fund are presented below:

## Debt instruments at fair value through other comprehensive income

### Classification

The Fund holds money markets investments which are classified as and subsequently measured at fair value through other comprehensive income.

Financial assets at amortised cost comprise of trade and other receivables and cash and cash equivalents.

They have been classified in this manner because their contractual terms give rise, on specified dates to cash flows that are solely payments of principal and interest on the principal outstanding, and the fund's business model is to collect the contractual cash flows on financial assets at amortised cost.

Amounts due from investment debtors represent receivables for securities sold that have been contracted for but not yet settled on the statement of financial position. The investment debtors balance is held for collection by the fund.

### Recognition and measurement

Financial assets at amortised cost which are trade and other receivables are recognised when the fund becomes a party to the contractual provisions of the trade and other receivables of the particular instrument. They are measured, at initial recognition, at fair value plus transaction costs, if any. They are subsequently measured at amortised cost using the effective interest rate method.

Financial assets at amortised cost which are cash and cash equivalents comprise cash on hand and demand deposits, and other short-term highly liquid investments that are readily convertible to a known amount of cash and are subject to an insignificant risk of changes in value. These are initially measured at fair value and subsequently recorded at amortised cost.

The amortised cost is the amount recognised on the financial assets at amortised cost initially, minus principal repayments, plus cumulative amortisation (interest) using the effective interest method of any difference between the initial amount and the maturity amount, adjusted for any loss allowance.

The effective interest method is a method of calculating the amortised cost of a financial assets and of allocating interest income over the relevant period. The effective interest rate is the rate that exactly discounts estimated future cash repayments (including all fees and points paid or received that form an integral part of the effective interest rate, transaction costs and other premiums or discounts) through the expected life of the financial asset, or (where appropriate) a shorter period, to the amortised cost of a financial asset.

### *Impairment*

The fund recognises a loss allowance for expected credit losses on financial assets at amortised cost, excluding prepayments. The amount of expected credit losses is updated at each reporting date.

At each reporting date, the Fund measures the loss allowance on amounts due from broker or counterparty at an amount equal to the lifetime expected credit losses if the credit risk has increased significantly since initial recognition. If, at the reporting date, the credit risk has not increased significantly since initial recognition, the Fund measures the loss allowance at an amount equal to 12-month expected credit losses. Significant financial difficulties of the broker or counterparty, probability that the broker or counterparty will enter bankruptcy or financial reorganisation, and default in payments are all considered indicators that a loss allowance may be required.

If the credit risk increases to the point that it is considered to be credit impaired, interest income will be calculated based on the gross carrying amount adjusted for the loss allowance. A significant increase in credit risk is defined by management as any contractual payment which is more than 3 days past due. Any contractual payment which is more than 90 days past due is considered credit impaired.

### Significant increase in credit risk

In assessing whether the credit risk on a financial assets at amortised cost or group of financial assets at amortised cost has increased significantly since initial recognition, the fund compares the risk of a default occurring as at the reporting date with the risk of a default occurring as at the date of initial recognition.

The fund considers both quantitative and qualitative information that is reasonable and supportable, including historical experience and forward-looking information that is available without undue cost or effort. Forwardlooking information considered includes the future prospects of the industries in which the counterparties operate, obtained from economic expert reports, financial analysts, governmental bodies, relevant think-tanks and other similar organisations, as well as consideration of various external sources of actual and forecast economic information.

Irrespective of the outcome of the above assessment, the credit risk on a financial assets at amortised cost is always presumed to have increased significantly since initial recognition if the contractual payments are more than 30 days past due, unless the fund has reasonable and supportable information that demonstrates otherwise.

By contrast, if a loan is assessed to have a low credit risk at the reporting date, then it is assumed that the credit risk on the loan has not increased significantly since initial recognition.

The fund regularly monitors the effectiveness of the criteria used to identify whether there has been a significant increase in credit risk and revises them as appropriate to ensure that the criteria are capable of identifying significant increases in credit risk before the amount becomes past due.

#### Definition of default

For purposes of internal credit risk management purposes, the fund consider that a default event has occurred if there is either a breach of financial covenants by the counterparty, or if internal or external information indicates that the counterparty is unlikely to pay its creditors in full (without taking collateral into account).

Irrespective of the above analysis, the fund considers that default has occurred when a loan instalment is more than 90 days past due unless there is reasonable and supportable information to demonstrate that a more lagging default criterion is more appropriate.

## Write off policy

The fund writes off a receivable when there is information indicating that the counterparty is in severe financial difficulty and there is no realistic prospect of recovery, e.g. when the counterparty has been placed under liquidation or has entered into bankruptcy proceedings. Financial assets at amortised cost written off may still

be subject to enforcement activities under the fund recovery procedures, taking into account legal advice where appropriate. Any recoveries made are recognised in profit or loss.

Measurement and recognition of expected credit losses

The counterparties base is diverse with significantly different loss patterns for different counterparties segments. The fund aggregates counterparties segments which share similar credit risk characteristics for purposes of determining the credit loss allowance.

An impairment gain or loss is recognised in profit or loss with a corresponding adjustment to the carrying amount of financial assets at amortised cost, through use of a loss allowance account. The impairment loss is included in impairment expenses in profit or loss as a movement in credit loss allowance

Lifetime ECL is measured on a collective basis in cases where evidence of significant increases in credit risk are not yet available at the individual instrument level. Loans are then grouped in such a manner that they share similar credit risk characteristics, such as nature of the loan, external credit ratings (if available), industry of counterparty etc.

The grouping is regularly reviewed by management to ensure the constituents of each group continue to share similar credit risk characteristics.

If the fund has measured the loss allowance for a financial instrument at an amount equal to lifetime ECL in the previous reporting period, but determines at the current reporting date that the conditions for lifetime ECL are no longer met, the fund measures the loss allowance at an amount equal to 12 month ECL at the current reporting date, and visa versa.

An impairment gain or loss is recognised for all loans in profit or loss with a corresponding adjustment to their carrying amount through a loss allowance account. The impairment loss is included in operating expenses in profit or loss as a movement in credit loss allowance (note 10).

### Credit risk

Details of credit risk are included in the trade and other receivables note (note 7) and the trade and other payables note (note 9)..

### Derecognition

Refer to the "derecognition" section of the accounting policy for the policies and processes related to derecognition.

Any gains or losses arising on the derecognition of financial assets at amortised cost is included in profit or loss in the realised gains/(losses) line item (note 4).

#### **Financial liabilities**

#### Classification

Financial liabilities at amortised cost comprise of distribution payables, investment creditors, accounts payables, accrued expenses or provisions for expenses and financial liabilities arising on redeemable units.

### Recognition and measurement

They are recognised when the fund becomes a party to the contractual provisions, and are measured, at initial recognition, at fair value plus transaction costs, if any. They are subsequently measured at amortised cost using the effective interest method.

They are subsequently measured at amortised cost using the effective interest method.

The effective interest method is a method of calculating the amortised cost of a financial liability and of allocating interest expense over the relevant period. The effective interest rate is the rate that exactly discounts estimated future cash payments (including all fees and points paid or received that form an integral part of the effective interest rate, transaction costs and other premiums or discounts) through the expected life of the financial liability, or (where appropriate) a shorter period, to the amortised cost of a financial liability.

If financial liabilities at amortised contain a significant financing component, and the effective interest method results in the recognition of interest expense, then it is included in profit or loss in income distributions to unitholders (note 11).

Trade and other payables expose the fund to liquidity risk and possibly to interest rate risk. Refer to note 17 for details of risk exposure and management thereof.

### Derecognition

Refer to the "derecognition" section of the accounting policy for the policies and processes related to derecognition.

### Financial liabilities at fair value through profit or loss

### Classification

Financial liabilities which are classified as financial liabilities at fair value through profit or loss are classified as such to avoid accounting mismatch.

They are designated at fair value through profit or loss and consists of the Net assets attributable to unitholders, which is a puttable financial instrument arising on redeemable units and due to mandatory distributions of income.

The fund, does, from time to time, designate certain financial liabilities as at fair value through profit or loss. The reason for the designation is to reduce or significantly eliminate an accounting mismatch which would occur if the instruments were not classified as such; or if the instrument forms part of financial instruments which are managed and evaluated on a fair value basis in accordance with a documented fund mandate and in line with the fund trust deed.

### Recognition and measurement

Financial liabilities at fair value through profit or loss are recognised when the fund becomes a party to the contractual provisions of the instrument. They are measured, at initial recognition and subsequently, at fair value. the are no transaction costs pertaining to unit in issue, the unitholders pay in advance for income accrued in the fund to equalise income distributions when the funds distributes to unitholders as per trust deed. this is recognised in retained income attributable to unitholders and is distributable to unitholders.

Income paid on financial liabilities at fair value through profit or loss is included in income distributions to unitholders (note 11).

### Derecognition

Refer to the derecognition section of the accounting policy for the policies and processes related to derecognition.

The units in issue are redeemable instruments and are derecognised when the unitholders put back their units at the net asset value applicable at the time of repurchase.

### Cash and cash equivalents

Cash and cash equivalents are stated at carrying amount which is deemed to be fair value.

The fund derecognises a financial asset only when the contractual rights to the cash flows from the asset expire, or when it transfers the financial asset and substantially all the risks and rewards of ownership of the asset to another party. If the fund neither transfers nor retains substantially all the risks and rewards of ownership and continues to control the transferred asset, the fund recognises its retained interest in the asset and an associated liability for amounts it may have to pay. If the fund retains substantially all the risks and rewards of ownership of a transferred financial asset, the fund continues to recognise the financial asset and also recognises a collateralised borrowing for the proceeds received.

### Financial liabilities

The fund derecognises financial liabilities when, and only when, the fund obligations are discharged, cancelled or they expire. The difference between the carrying amount of the financial liability derecognised and the consideration paid and payable, including any non-cash assets transferred or liabilities assumed, is recognised in profit or loss.

#### Reclassification

#### Financial assets

The fund only reclassifies affected financial assets if there is a change in the business model for managing financial assets. If a reclassification is necessary, it is applied prospectively from the reclassification date. Any previously stated gains, losses or interest are not restated.

The reclassification date is the beginning of the first reporting period following the change in business model which necessitates a reclassification.

### **Financial liabilities**

Financial liabilities are not reclassified.

#### 1.3 Tax

#### **Tax expenses**

Under the current system of taxation in Lesotho, the fund is exempt from paying tax on income or capital gains that are distributed to unitholders to the extent that income is distributed to the unitholders. residual taxable income may be taxed in the portfolios. Both income and capital gains are taxed in the hands of the unitholders

Income from certain countries of origins other than Lesotho is subject to withholdings tax and income is recognised gross of the taxes and corresponding withholding tax is recognised as an expense in the same period in profit or loss or where such income is recognised.

### 1.4 Fair value gains or losses on financial assets

Fair value gains or losses consists of realised gains or losses when financial assets are sold during the year and unrealised gains or losses on financial assets held at year end. Both realised and unrealised gains or losses are capital in nature and are not distributed to unitholders as part of net investment income attributable to unitholders during the year.

### 1.5 Critical accounting estimates and judgements in applying accounting policies

No significant accounting estimates and judgements have been applied in the annual financial statements of the Fund. All investments at FVOCI are measured at fair value based on quoted prices in active markets and do not require the use of judgement or estimates.

#### 1.6 Creation and cancellations of units

The Management Company can purchase any number of units at the price calculated in accordance with the

requirements of the Central Bank of Lesotho (Collective Investment Schemes) Regulations, 2018, as amended, and on the terms and conditions set forth in the Trust Deeds constituting the various funds. No preferencial price is granted to management company when units are being issued by the fund.

Income not distributed is included in net assets attributed to unitholders.

Net assets attributable to unitholders are a residual interest after deducting other financial liabilities from financial assets. it is also classified as a liability due to nature of redeemable units at a holder's option and the fund must make distributions of income to unitholders.

An adjustment to income arises on the creation and cancellation of units since the price of a unit includes accrued income and expenses. The income adjustment on creation or cancellation of units is recognised as part

of the creation or redemption of unitholder interests and disclosed within the note of net assets attributable to participatory interest holders, when units on which it arises are either purchased or sold as these form part of the cash flow on unit transactions.

#### 1.7 Investment income

The Fund recognises investment income from the following major sources:

- Interest on interest bearing instruments; and
- Interest on cash and cash equivalents and unit trusts.

Interest on cash and cash equivalents and debt instruments is accrued on a time-proportionate basis, by reference to the principal outstanding and at the effective interest rate applicable, which is the rate that exactly discounts estimated future cash receipts through the expected life of the financial asset to that asset's net carrying amount on initial recognition.

Interest on unit trusts is recognised when the underlying unit trust distributes which is the date when the fund's right to receive the payment.

### 1.8 Sundry income

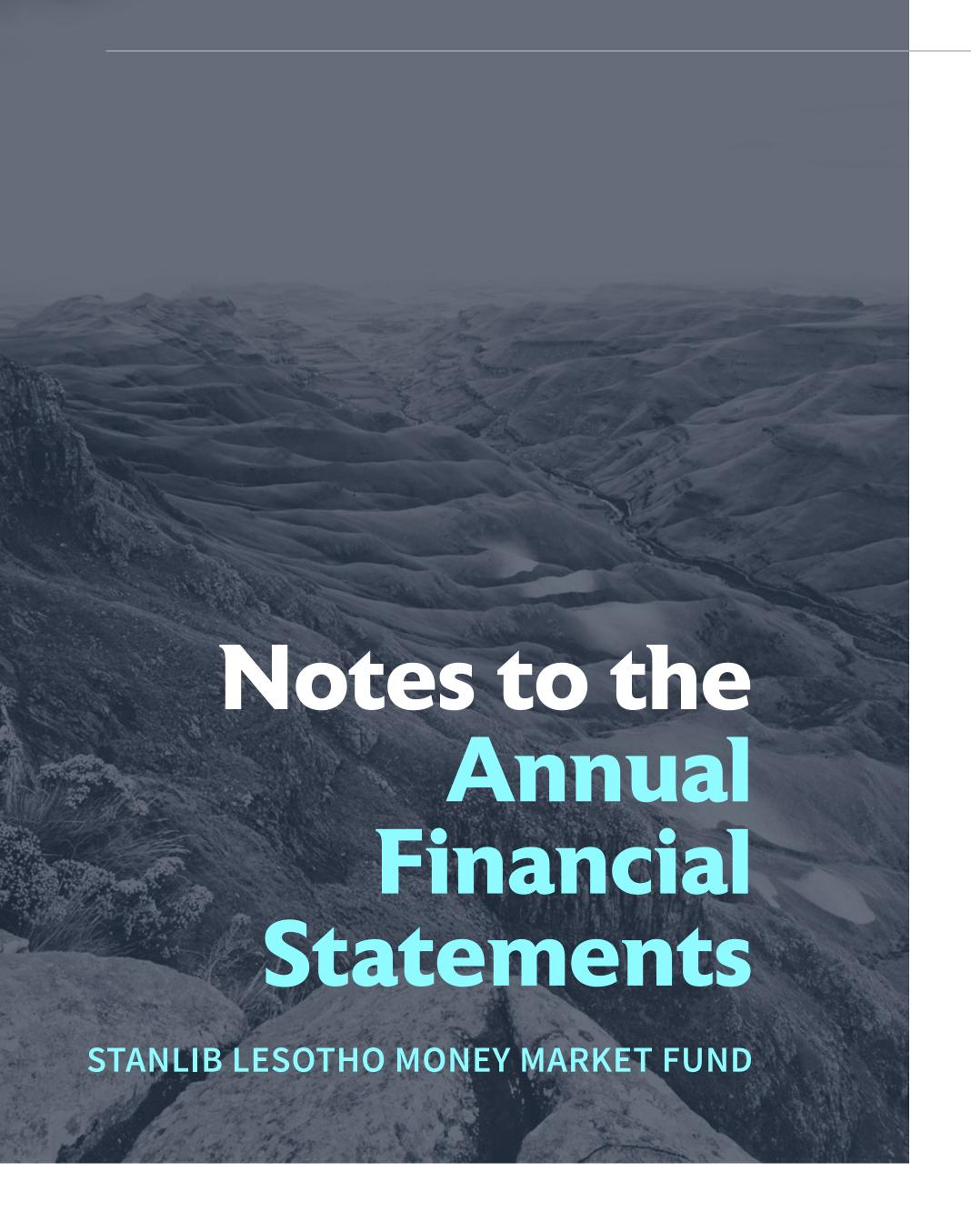
Sundry income are profits and losses due to adjustments of accruals and any rebate a fund received during the year.

### 1.9 Expenses

Expenses are recognised in the statement of comprehensive income as incurred. These are operating expenses and transactions fees as permissible as per Act and incured by the fund during the period. They comprise of: Audit fees, Bank charges, Trustees fees, Custody fees and Management fees, valuation fees and transaction fees incured when trading financial instruments.

### 1.10 Income distributions to unitholders

Proposed distributions to unitholders are recognised in the statement of comprehensive income when they are appropriately authorised and no longer at the discretion of the Fund. This typically occurs when proposed distribution is approved by the Management Company. The distribution to unitholders is recognised as an expense in the statement of comprehensive income.



### **New Standards and Interpretations**

### 2.1 Standards and interpretations effective and adopted in the current year

In the current year, the fund has adopted the following standards and interpretations that are effective for the current financial year and that are relevant to its operations:

### **Standard/Interpretation:**

Annual Improvement to IFRS Standards 2018-2020: Amendments to IFRS 9

The amendment concerns fees in the '10 per cent' test for derecognition of financial liabilities. Accordingly, in determining the relevant fees, only fees paid or received between the borrower and the lender are to be included.

The effective date of the company is for years beginning on or after January 1, 2022.

The company has adopted the amendment for the first time in the 2022 annual financial statements.

The impact of the amendment is not material.

### **Standard/Interpretation:**

Onerous Contracts - Cost of Fulfilling a Contract: Amendments to *IAS 37* 

The amendment defined the costs that are included in the cost of fulfilling a contract when determining the amount recognised as an onerous contract. It specifies that the cost of fulfilling a contract comprises the costs that relate directly to the contract.

These are both the incremental costs of fulfilling the contract as well as an allocation of other costs that relate directly to fulfilling contracts (for example depreciation allocation).

The effective date of the Fund is for years beginning on or after January 1, 2022.

The Fund has adopted the amendment for the first time in the 2022 annual financial statements.

The impact of the amendment is not material.

### 2.2 Standards and interpretations effective and adopted in the current year

The Fund has chosen not to early adopt the following standards and interpretations, which have been published and are mandatory for the Fund's accounting periods beginning on or after January 1, 2023 or later periods:

### **Standard/Interpretation:**

Disclosure of accounting policies: Amendments to IAS 1 and IFRS Practice Statement 2

IAS 1 was amended to require that only material accounting policy information shall be disclosed in the annual financial statements. The amendment will not result in changes to measurement or recognition of financial statement items, but management will undergo a review of accounting policies to ensure that only material accounting policy information is disclosed.

The effective date of the amendment is for years beginning on or after January 1, 2023.

The Fund is unable to reliably estimate the impact of the amendment on the annual financial statements.

### **Standard/Interpretation:**

Definition of accounting estimates: Amendments to IAS 8 The definition of accounting estimates was amended so that accounting estimates are now defined as "monetary amounts in annual financial statements that are subject to measurement uncertainty."

The effective date of the amendment is for years beginning on or after January 1, 2023.

It is unlikely that the amendment will have a material impact on the Fund's annual financial statement.

#### 3. Financial assets

	2022	2021
	М	М
Financial assets at fair value through other comprehensive income		
Unit trusts	208,167,110	647,834,342
Interest receivable on unit trusts	1,439,289	2,586,594
Interest bearing instruments	471,969,848	189,969,065
Interest receivable on interest bearing instruments	6,149,307	5,346,673
	687,427,554	845,736,674

#### Fair value information

Refer to note 19 Fair value information for details of valuation policies and processes.

### **Credit quality of other financial assets**

The credit quality of financial assets that are neither past due nor impaired can be assessed by reference to external credit ratings (if available) or to historical information about counterparty default rates.

The regulatory ratings reported is the lowest rating assigned by a Rating Agency. (i.e. if more than 1 rating agency rates an issuer then the most conservative (lowest) rating is selected as the Stanlib rating.

An obligation rated 'AAA' has the highest rating. The obligor's capacity to meet its financial commitments on the obligation is extremely strong. ('AAA+' and 'AAA- applies the same definition).

An obligation rated 'AA' differs from the highest-rated obligations only to a small degree. The obligor's capacity to meet its financial commitments on the obligation is very strong. ('AA+' and 'AA-') applies the same definition).

An obligation rated 'A' is somewhat more susceptible to the adverse effects of changes in circumstances and economic conditions than obligations in higher-rated categories. However, the obligor's capacity to meet its financial commitments on the obligation is still strong. ('A+' and 'A- applies the same definition).

An obligation rated 'BBB' exhibits adequate protection parameters. However, adverse economic conditions or changing circumstances are more likely to weaken the obligor's capacity to meet its financial commitments on the obligation. ('BBB+' and 'BBB- applies the same definition).

Obligations rated 'BB', 'B', 'CCC', 'CC', and 'C' are regarded as having significant speculative characteristics. 'BB' indicates the least degree of speculation and 'C' the highest. While such obligations will likely have some quality and protective characteristics, these may be outweighed by large uncertainties or major exposure to adverse conditions. ('BB+', 'BB-', 'B+', 'B-', 'B1', 'B2', 'CCC+', 'CCC-', 'CC+', 'CC-', 'C+' and 'C-' applies the same definition).

### 4. Debt securities at fair value through other comprehensive income

	2022	2021
	М	М
Credit rating		
AAA	-	845,736,674
AA+	475,997,490	-
BBB-	1,823,665	-
Not Rated	209,606,399	-
	687,427,554	845,736,674

### 5. Cash and cash equivalents

Cash and cash equivalents consist of:

	2022	2021
	М	М
Bank balances	78,693,688	40,921,092
Interest accrued on cash	154,967	25,494
Total cash and cash equivalents	78,848,655	40,946,586

## Credit quality of cash at bank and short term deposits, excluding cash on hand

The credit quality of cash at bank and short term deposits, excluding cash on hand that are neither past due nor impaired can be assessed by reference to external credit ratings (if available) or historical information about counterparty default rates:

The regulatory ratings reported is the lowest rating assigned by a Rating Agency. (i.e. if more than 1 rating agency rates an issuer then the most conservative (lowest) rating is selected as the Stanlib rating.

Obligations rated 'BB', 'B', 'CCC', 'CC', and 'C' are regarded as having significant speculative characteristics. 'BB' indicates the least degree of speculation and 'C' the highest. While such obligations will likely have some quality and protective characteristics, these may be outweighed by large uncertainties or major exposure to adverse conditions. ('BB+', 'BB-', 'B+', 'B-', 'B1', 'B2', 'CCC+', 'CCC-', 'CC+', 'CC-', 'C+' and 'C-' applies the same definition).

There is no credit risk on cash under custody because the trustees has high credit ratings.

	2022	2021
	М	М
Credit rating		
F1+	78,848,655	40,946,586

### Net assets attributable to unitholders

	2022	2021
	М	М
Unit class		
Class A	239,796,228	329,933,236
Class B1	474,072,665	506,421,261
Class B3	46,792,221	46,269,013
As at December	760,661,114	882,623,510
Reconciliation of number of shares issued:		
Reported as at 01 January 2022 (2021)	882,591,559	778,395,407
Units created during the year	714,030,167	726,521,066
Units cancelled during the year	(835,992,564)	(622,293,630)
Income adjustments on creation and cancellation of units	-	(349)
Fair value (losses)/gains on financial assets at other comprehensive income	(27,933)	(30,935)
As at 31 December	760,601,229	882,591,559

Net assets attributable to unitholders can be put back to the fund at any point in time. The units issued do not have a defined maturity date.

## 7. Trade and other payables

	2022	2021
	М	М
Accruals for audit fees	572,325	134,307
Accruals for management fees	415,309	497,031
Accruals for trustee fees	-	110,924
Accruals for withholding taxes	16,656	547,000
	1,004,290	1,289,262

### 8. Investment Income

	2022	2021
	М	М
Investments in financial assets		
Interest income on cash and cash equivalents	963,262	314,454
Interest income on financial assets at fair value through other comprehensive income	47,649,673	35,386,965
Total investment income	48,612,935	35,701,419

## 9. Other operating income

	2022	2021
	М	М
Sundry income	347,976	-

Other operating income consists of audit fees accrual adjustments and trustee fees accrual adjustments and rebates.

## 10. Fair value gains (losses) on financial assets

	2022	2021
	М	М
Fair value gains (losses)		
Unrealised fair value (losses)	(27,933)	(30,935)

## 11. Operating expenses

Operating income attributable to unitholders before distributions for the year is stated after charging (crediting) the following, amongst others:

	2022	2021
	М	М
Expenses by nature		
Audit fees	339,154	133,668
Management fees	5,378,402	5,515,372
Bank charges	19,511	350
Trustee fees	337,626	400,106
Sundry expenses	_	79,105
Total operating expenses	6,074,693	6,128,601

### 12. Income distributions to unitholders

	2022	2021
	М	М
Class A Unitholders	11,142,371	9,182,461
Class B1 Unitholders	29,178,831	18,325,299
Class B3 Unitholders	2,552,460	1,769,393
Total income distributions to unitholders	42,873,662	29,277,153

This Fund distributes daily and distribution is paid to unitholders monthly.

### Total Expense Ratio (TER)

The TER is a standard measure used by the Collective Investment Scheme (CIS) industry to illustrate costs of portfolios on a comparable basis. The TER includes management fees, audit fees, bank charges, custodian fees and valuation fees.

TER rates charged as at the December 31, 2022:

Class	2022	2021
Class A	1.05%	1.08%
Class B1	0.55%	0.57%
Class B3	0.04%	0.07%

# 13. Annual review of unit prices (Lisente per unit)

The following table indicates the fluctuations in the price of the scheme's units during the year under review:

Repurchase price (Lisente)							
	2022	2022	2022	2021	2021	2021	
	Minimum	Maximum	Last price	Minimum	Maximum	Last price	
Class A	100	100	100	100	100	100	
Class B1	100	100	100	100	100	100	
Class B3	100	100	100	100	100	100	

## 14. Taxation

Major components of the tax expense

	2022	2021
	М	М
Current		
Withholding tax - current period	12,556	295,665

## 15. Cash used in operations

	2022	2021
	М	М
Operating income attributable to unitholders before taxation	12,556	295,665
Adjustments for:		
Interest income	(47,649,673)	(35,386,965)
Fair value losses on financial assets through other comprehensive income	27,933	30,935
Distributions to unitholders	42,873,662	29,277,153
Changes in working capital:		
Net movement in financial assets	158,240,698	(72,444,408)
Trade and other payables	(284,972)	275,971
	153,220,204	(77,951,649)

	Opening	Distributions to	Gross creation	Gross (cancellation)	Cash	Closing
	balance	unitholders	of units	of units	flows	balance
Distributions payable to unitholders	2,802,439	42,873,662	-	-	(41,005,411)	4,670,690
Gross creation and cancellation of units	104,227,436	-	714,030,167	(835,992,564)	(226,189,833)	(121,962,397)
	107,029,875	42,873,662	714,030,167	(835,992,564)	(267,195,244)	(117,291,707)
Total liabilities from financing activities	107,029,875	42,873,662	714,030,167	(835,992,564)	(267,195,244)	(117,291,707)

Reconciliation of liabilities arising from financing activities - 2021

	Opening balance	Distributions to unitholders	Gross creation of units	Gross (cancellation) of units	Cash flows	Closing balance
Distributions payable to unitholders	2,372,784	29,277,153	-	-	(28,847,498)	2,802,439
Gross creation and cancellation of units	104,129,054	-	726,521,066	(622,293,630)	98,382	104,227,436
	106,501,838	29,277,153	726,521,066	(622,293,630)	(28,749,116)	107,029,875
Total liabilities from financing activities	106,501,838	29,277,153	726,521,066	(622,293,630)	(28,749,116)	107,029,875

## 17. Related parties

## Relationships

Ultimate holding company Holding company of STANLIB Lesotho (Pty) Ltd Holding company

Standard Bank Group Limited Liberty Holding Group STANLIB Lesotho (Pty) Ltd

	2022	2021
	М	М
Related party balances		
Amounts included in (Trade Payable) regarding related parties		
STANLIB Lesotho (Pty) Ltd	(415,309)	(497,031)
Related party transactions  Administration fees paid to (received from) related parties		
STANLIB Lesotho (Pty) Ltd	5,378,402	5,515,372

## 18. Financial instruments and risk management

## **Categories of financial instruments**

## Categories of financial assets

		Fair value through other comprehensive income	Amortised cost	Total	Fair value
	Note(s)	М	М	М	М
2022					
Unit trusts		208,167,110	-	208,167,110	208,167,110
Interest receivable on unit trusts		1,439,289	-	1,439,289	1,439,289
Interest bearing instruments	3	471,671,848	-	471,671,848	471,671,848
Interest receivable on interest bearing instruments	4	6,149,307	-	6,149,307	6,149,307
Cash and cash equivalents	5		78,848,655	78,848,655	-
		687,427,554	78,848,655	766,276,209	687,427,554
2021					
Unit trusts		647,834,342	-	647,834,342	647,834,342
Interest receivable on unit trusts		2,586,594	-	2,586,594	2,586,594
Interest bearing instruments	3	189,969,065	-	189,969,065	189,969,065
Interest receivable on interest bearing instruments	4	5,346,673	-	5,346,673	5,346,673
Cash and cash equivalents	5		40,946,586	40,946,586	-
		845,736,674	40,946,586	886,683,260	845,736,674

### **Categories of financial liabilities**

		Fair value through other comprehensive income	Amortised cost	Total	Fair value
	Note(s)	М	М	М	М
2022					
Trade and other payables	7	-	1,004,290	1,004,290	-
Distributions payable to unitholders		-	4,670,690	4,670,690	-
Net assets attributable to unitholders		760,601,229	-	760,601,229	760,601,229
	_	760,601,229	5,674,980	766,276,209	760,601,229
2021					
Trade and other payables	7	_	1,289,262	1,289,262	-
Distributions payable to unitholders		-	2,802,439	2,802,439	-
Net assets attributable to unitholders		882,591,559	-	882,591,559	882,591,559
	_	882,591,559	4,091,701	886,683,260	882,591,559

### Pre tax gains and losses on financial instruments

### Gains and losses on financial assets

		Fair value through other comprehensive income	Total
	Note(s)	М	М
2022			
Recognised in through other comprehesive income:			
Unrealised fair value (losses)	9	(27,933)	(27,933)
2021			
Recognised in through other comprehesive income:			
Unrealised fair value (losses)	9	(30,935)	(30,935)

### Capital risk management

The capital of the Fund is represented by the net assets attributable to holders of redeemable shares. The amount of net asset attributable to unitholders of redeemable shares can change significantly on a weekly basis, as the Fund is subject to regular creations and cancellations at the discretion of unitholders, as well as changes resulting from the Fund's performance. The Fund's objective when managing capital is to safeguard the Fund's ability to continue as a going concern in order to provide returns for unitholders, provide benefits for other stakeholders and maintain a strong capital base to support the development of the investment activities of the Fund.

### Financial risk management

#### Overview

The company is exposed to the following risks from its use of financial instruments:

- Credit risk;
- Liquidity risk; and
- Market risk (currency risk, interest rate risk and price risk).

### Credit risk

Credit risk is the risk of financial loss to the fund if a counterparty to a financial instrument fails to meet its contractual obligations.

The Fund's exposure to credit risk could be as a result of counterparty to a transaction failing to meet its contractual obligations. This could arise primarily from the Scheme's investments activities.

Management monitors the scheme's exposure to credit risk on an ongoing basis through its credit risk committee and its internal compliance structures. The credit risk committee assigns an internal rating to each institution which may not be higher than the lowest rating from independent creditrating agencies Investor Services.

No credit limits were exceeded during the reporting period, and management does not expect any losses from nonperformance by these counterparties.

The maximum exposure to credit risk is presented in the table below:

			2022			2021	
	Note(s)	Gross carrying amount	Credit loss allowance	Amortised cost / fair value	Gross carrying amount	Credit loss allowance	Amortised cost / fair value
Financial assets at fair value through other comprehensive income	3	477,821,155	-	477,821,155	195,315,738	-	195,315,738
Cash and cash equivalents	5	78,848,655	-	2,802,439	40,946,586	-	2,802,439
		556,669,810	-	556,669,810	236,262,324	-	236,262,324

### Liquidity risk

Liquidity risk is the risk that the Scheme will not be able to meet its financial obligations towards investors when they fall due. This is applicable to the fund, especially as unit holders are able to cancel units on a daily basis.

Prudent liquidity risk management implies maintaining sufficient cash and marketable securities. In order to manage the Fund's overall liquidity, the Fund also has the ability to withhold redemption requests for a period of no more than one month. Under extraordinary circumstances the Fund also has the ability to suspend redemptions if this is deemed to be in the best interest of all unit holders.

In accordance with the Fund's policy, the Investment Manager monitors the Fund's liquidity position on a daily basis.

The table below analyses the fund's financial liabilities into relevant maturity groupings based on the remaining period at the statement of financial position to the contractual maturity date. The amounts disclosed in the table are the contractual undiscounted cash flows. Balances due within 12 months equal their carrying balances as the impact of discounting is not significant.

	On demand Less than 1 year	Total	Carrying amount
2022			
Current liabilities			
Trade and other payables	1,004,290	1,004,290	1,004,290
Distributions payable to unitholders	4,670,690	4,670,690	4,670,690
Net assets attributable to unitholders	760,601,229	760,601,229	760,601,229
2021			
Current liabilities			
Trade and other payables	-	-	1,289,262
Distributions payable to unitholders	2,802,439	2,802,439	2,802,439
Net assets attributable to unitholders	882,591,559	882,591,559	882,591,559

#### Interest rate risk

Interest rate risk is the risk that the value of a financial instrument will fluctuate due to changes in the market interest rates. Fluctuations in the interest rates affect the market value of these financial instruments

Management ensures that exposures are in accordance with investment objectives and the trust deed.

### Interest rate profile

The interest rate profile of interest bearing financial instruments at the end of the reporting period was as follows:

### Variable rate instruments

		Average effective interest rate	Average effective interest rate	Carrying amount	Carrying amount
	Notes	2022	2021	2022	2021
Assets					
Debt investments at fair value through other comprehensive income	4	7.77 %	- %	477,821,155	195,315,738
Cash and cash equivalents	5	1.50 %	- %	78,848,655	40,946,586
				556,669,810	236,262,324

### Interest rate sensitivity analysis

Interest rate risk is the risk that the value of a financial instrument will fluctuate due to changes in the market interest rates. Fluctuations in the interest rates affect the market value of these financial instruments. The following analysis the sensitivity of interest rate changes and its impact to profit for the fund.

#### Fund

At December 31, 2022, if the interest rate on cash and cash equivalents had been 1.000% per annum (2021: 1.000%) higher or lower during the period, with all other variables held constant, profit or loss for the year would have been M 788,487 (2021: M 409,466) lower and M 788,487) (2021: M (409,466)) higher.

#### Price risk

The Fund is exposed to equity securities price risk because of investments held by the fund and classified on the statement of financial position at fair value through other comprehensive income. The fund is not exposed to commodity price risk.

To manage its price risk arising from investments in equity securities and unit trusts, the fund diversifies its portfolio. Diversification of the portfolio is done in accordance with the limits set by the fund.

The table below summarises the impact of increases/decreases of the financial assets on the fund's posttax profit for the year and on equity. The analysis is based on the assumption that the equity indexes has increased/decreased by 5% with all other variables held constant and all the fund's equity instruments moved according to the historical correlation with the index.

### Price risk sensitivity analysis

The following sensitivity analysis has been prepared using a sensitivity rate which is used when price risk internally to key management personnel and represents management's assessment of the reasonably possible change in relevant process. All other variables remain constant. The sensitivity analysis included only investments held at the reporting date. No changes were made to the methods and assumptions used in the preparation of the sensitivity analysis compared to the previous reporting period:

	2022	2022	2021	2021
Increase or decrease in rate	Increase	Decrease	Increase	Decrease
Impact on profit or loss:				
Financial assets 5% (2021: 5 %)	34,371,378	(34,371,378)	42,286,834	(42,286,834)

#### 19. Fair value information

### Fair value hierarchy

The table below analyses assets and liabilities carried at fair value. The different levels are defined as follows:

Level 1: Quoted unadjusted prices in active markets for identical assets or liabilities that the fund can access at measurement date.

Level 2: Inputs other than quoted prices included in level 1 that are observable for the asset or liability either directly or indirectly.

Level 3: Unobservable inputs for the asset or liability.

### Levels of fair value measurements

2022	2021
М	М
208,167,110	647,834,342
1,439,289	2,586,594
471,671,848	189,969,065
6,149,307	5,346,673
687,427,554	845,736,674
	471,671,848 6,149,307

### 20. Going concern

The annual financial statements have been prepared on the basis of accounting policies applicable to a going concern. This basis presumes that funds will be available to finance future operations and that the realisation of assets and settlement of liabilities, contingent obligations and commitments will occur in the ordinary course of business.

### 21. Operating segments

Operating segments are reported in a manner consistent with the internal reporting used by the chief operating decisionmaker.

The chief operating decision-maker, who is responsible for allocating resources and assessing performance of the operating segments, has been identified as the head of investments of the investment manager that makes strategic decisions.

The head of investments is responsible for the Fund's entire portfolio and considers the Fund to have a single operating segment. Investments asset allocation decisions are based on a single, integrated investment strategy, and the Fund's performance is evaluated on an overall basis.

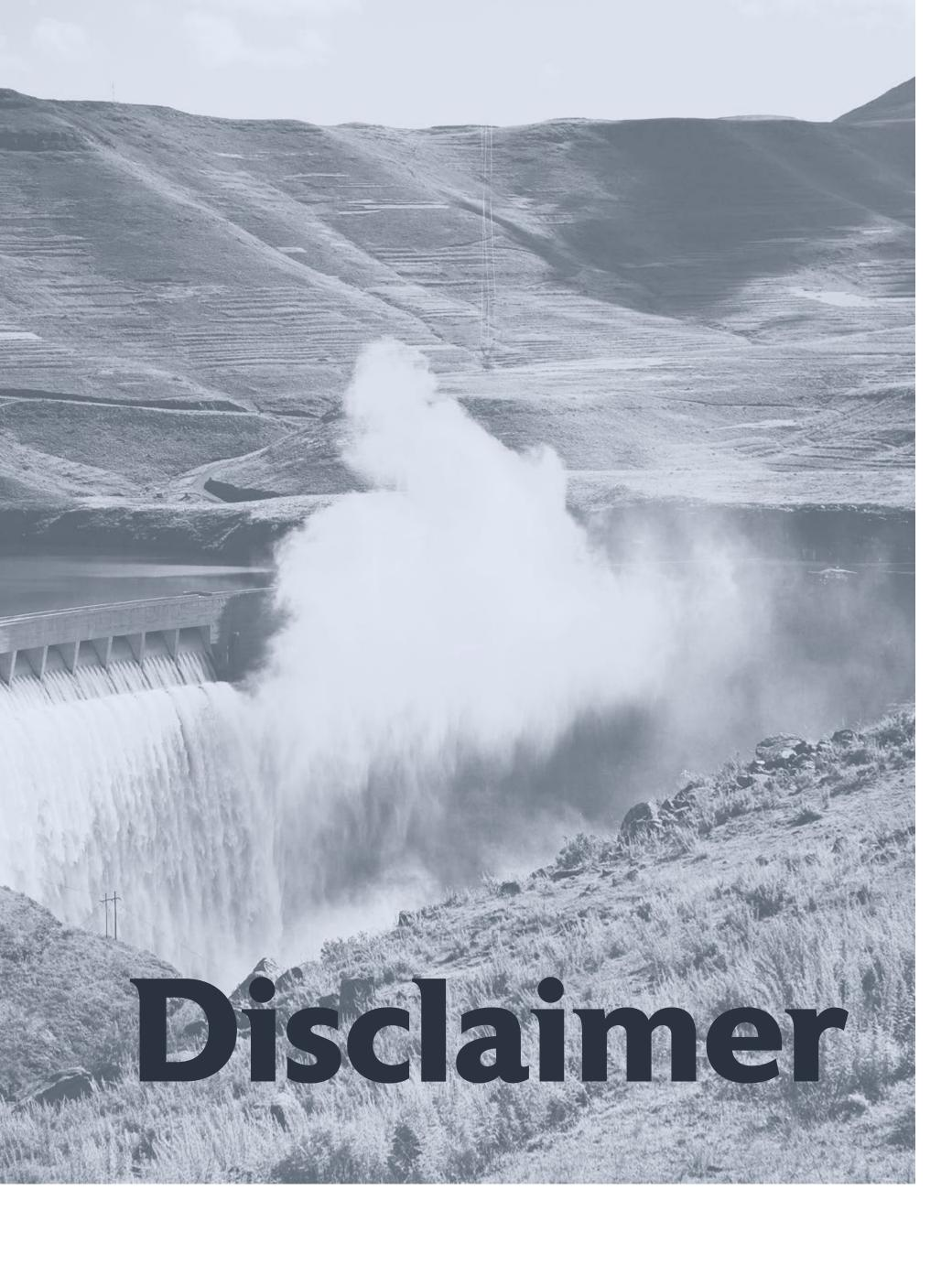
The internal reporting provided to the head of investments for the Fund's assets, liabilities and performance is prepared on a consistent basis with the measurement and recognition principles of IFRS.

The Fund has no assets classified as non-current assets.

The Fund also has a diversified unitholder population. At December 31, 2022, there was no unitholders who held more than 20% of the Fund's net asset value.

## 21. Events after the reporting period

No events after the reporting period management has to report which have an adjusting effect to the financial statement.



Collective Investment Schemes (CIS) are generally medium to long term investments. The value of participatory interests may go down as well as up and past performance is not necessarily a guide to future performance.

STANLIB Lesotho Collective Investment Scheme (the Scheme) is licenced, regulated and supervised by the Central Bank of Lesotho (the Registrar) under the Central Bank of Lesotho (Collective Investment Schemes) Regulations, 2018. The asset manager of the Scheme is STANLIB Lesotho (Pty) Ltd (the Asset Manager). The Asset Manager is licensed by the Registrar under the Central Bank of Lesotho (Collective Investment Schemes) Regulations, 2018. An investor has a right to choose an investment option, choosing any particular investment option does not guarantee any particular investment outcome.

The trustee of the Scheme is Minet Lesotho.

The investments of this portfolio are managed by the Asset Manager.

Prices are calculated and published on each working day; these prices are available on the Asset Manager's website (https://stanlib.com/lesotho/). This portfolio is valued at 15h00. Forward pricing is used. Investments and repurchases will receive the price of the same day if received prior to 15h00.

This portfolio is permitted to invest in foreign securities. Should the portfolio include any foreign securities these could expose the portfolio to any of the following risks: potential constraints on liquidity and the repatriation of funds; macroeconomic risks; political risks; foreign exchange risks; tax risks; settlement risks; and potential limitations on the availability of market information.

Additional information including, but not limited to, brochures, application forms and annual or quarterly reports, can be obtained free of charge, from the Asset Manager and from the Asset Manager's website (https://stanlib.com/lesotho/). The collective investment scheme contract and prospectus may be inspected at the address of the Asset Manager provided.

Contact Details of Trustees, Minet House 4 Bowker Road, Maseru, Lesotho. Telephone No. +266 22313540

STANLIB Lesotho (Pty) Ltd (Reg. No. 2001/40). A Financial Services Provider licensed under the Central Bank of Lesotho (Collective Investment Schemes) Regulations, 2018.

