# **STANLIB Multi-Asset Cautious Fund**



Fund information update at 31 March 2024

### What is the fund's objective?

The objective of this fund is to achieve long-term capital growth and a reasonable level of current income at average risk levels within the limits of Prudential Investment Guidelines.

## What does the fund invest in?

The fund is made up of a diversified spread of investments in equity and non-equity securities, including cash, bonds, shares, and property. Equity exposure is capped at 40% of the portfolio. The fund invests in South African and foreign investment markets, up to the limits allowed by the ASISA South African Multi Asset-Low Equity classification.

### What possible risks are associated with this fund?

General market risks include share price and property value volatility, as well as a change in interest rates and other economic conditions.

Risk rating				
Conservative	Moderately conservative	Moderate	Moderately aggressive	Aggressive

## What is the suggested investment period for this fund?

Minimum period						
1 Month	6 Months	1 Year	3 Years	5 Years	7 Years	

## Who should consider investing in this fund?

This fund suits investors looking for a reasonable income from investments that also provide for capital growth over the longer term.

## Income

Distribution Net income is calculated and accrued daily and is

declared and distributed quarterly.

Declaration 31 March, 30 June, 30 September, 31 December

# **General fund information**

Manager(s) Marius Oberholzer and Warren Buhai

Size (NAV) R 8.99 billion

Classification South African - Multi Asset - Low Equity

**Benchmark** CPI + 3% **Regulation 28** Complies

Regulation 28 of the Pension Funds Act sets the limits in terms of the maximum exposure the retirement fund and the individual retirement fund member's savings (i.e. your savings) may have to various asset classes. For more information please refer to the Regulation 28 Guidelines available on our website (www.stanlib.com). This Fund complies with this Regulation.

Class B1

Launch02 January 2009ISIN numberZAE000130381

JSE code SBCB1

Minimum investment requirements -

Lump sum R 5,000 Monthly R 500

## What are the costs to invest in this fund?

Maximum charges including VAT			
	Class B1		
Initial fee (adviser)	3.450%		
Annual fee (manager)	1.150%		
Performance fee	N/A		
Adviser fee	1.150%		

**Annual fee (manager)** – this is a service charge (% based) applicable to each class of a fund, that is levied on the value of your portfolio. It is calculated and accrued daily and recovered monthly from the income awaiting distribution in the fund.

**Adviser fee** - this is the maximum annual service fee (% based) an adviser can charge on the value of your portfolio. It is calculated and accrued daily and recovered monthly by means of a redemption of your units. It is not included in the **Annual fee**.

# Cost ratios (annual) including VAT as at 31 December 2023 Class B1 Based on period from: 01/01/2021 Total Expense 1.33% Transaction Costs 0.10% Total Investment Charge 1.43% 1 Year Total Expense 1.35%

Total Expense (TER): This ratio shows the charges, levies and fees relating to the management of the portfolio and is expressed as a percentage of the average net asset value of the portfolio, calculated over the period shown and annualised to the most recently completed quarter. A higher TER does not necessarily imply a poor return, nor does a low TER imply a good return. The current TER should not be regarded as an indication of future TERs.

**Transaction Costs (TC):** This ratio shows the percentage of the value of the fund incurred as costs relating to the buying and selling of the fund's underlying assets. TC are a necessary cost in administering the fund and impacts fund returns. It should not be considered in isolation as returns may be impacted by many other factors over time including market returns, the type of fund, investment decisions of the investment manager and the TER.

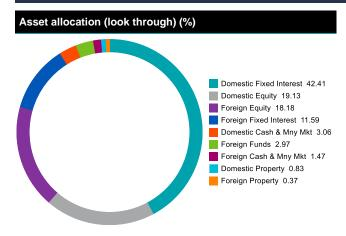
Total Investment Charges (TIC): This ratio is simply the sum of the TER and TC, showing the percentage of the value of the fund incurred as costs relating to the investment of the fund. It should be noted that performance figures account for all costs included in the TIC ratio, so you should not deduct the TIC from performance figures, the performance is already net of the TIC.

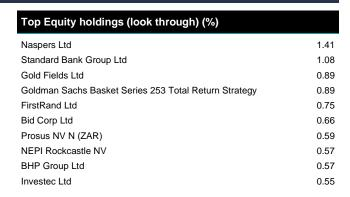
# **STANLIB Multi-Asset Cautious Fund**

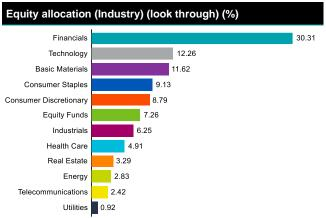


Monthly update at 31 March 2024

## **Holdings**







## **Performance and Income**

Class B1 Launch: 02 January 2009

Benchmark: CPI + 3% from 01/10/2019, previously STeFI Call (45%); FTSE/JSE SWIX (25%); BESA ALBI (15%); Barclays Glbl Aggr Bond (6%); FTSE/JSE SA Listed Prop (5%); MSCI ACWI (4%)

Returns (%)	1yr	3yrs	5yrs	7yrs	10yrs
Class B1					
Class	10.14	7.00	7.91	7.11	7.04
Rank/Out of	29/147	110/140	34/128	45/108	27/64
Sector Average	8.68	7.82	7.27	6.83	6.86
Benchmark	8.57	9.07	7.87	7.59	7.69

Returns (%) shown are cumulative for all periods shorter than or equal to 1 year and annualised for all periods greater than 1 year.

Statistics (%)	1yr	3yrs	5yrs	7yrs	10yrs
Class B1					
Positive Months	9	24	40	55	83
Max Gain	10.14	22.51	48.27	61.77	97.42
Max Drawdown	-3.09	-8.66	-8.66	-8.66	-8.66
Highest	13.77	15.64	21.03	21.03	21.03
Lowest	7.19	-3.99	-3.99	-3.99	-3.99

Highest – this reflects the highest 12 month return during the period. Lowest - this reflects the lowest 12 month return during the period.

Amount declared (cents per unit)				
	Class B1			
30 June 23	1.52			
29 September 23	1.91			
29 December 23	1.79			
28 March 24	2.39			
In last 12 months	7.61			
In 2023	6.87			

# **STANLIB Multi-Asset Cautious Fund**



Important information update at 31 March 2024

#### **Disclosures**

Collective Investment Schemes in Securities (CIS) are generally medium to long term investments. The value of participatory interests may go down as well as up and past performance is not necessarily a guide to future performance. CIS are traded at ruling prices and can engage in borrowing and scrip lending.

The STANLIB Multi-Asset Cautious Fund is a portfolio of the STANLIB Collective Investment Scheme (the Scheme).

The manager of the Scheme is STANLIB Collective Investments (RF) (Pty) Limited (the Manager). The Manager is authorised in terms of the Collective Investment Schemes Control Act, No. 45 of 2002 (CISCA) to administer Collective Investment Schemes (CIS) in Securities. Liberty is a full member of the Association for Savings and Investments of South Africa (ASISA). The Manager is a member of the Liberty Group of Companies. The manager has a right to close a portfolio to new investors in order to manage the portfolio more efficiently in accordance with its mandate. The Manager does not provide any guarantee either with respect to the capital or the return of a CIS portfolio. A schedule of fees and charges and maximum commissions is available on request from the Manager.

The trustee of the Scheme is Standard Chartered Bank.

The investments of this portfolio are managed, on behalf of the Manager, by STANLIB Asset Management (Pty) Ltd, an authorised financial services provider (FSP), FSP No. 719, under the Financial Advisory and Intermediary Services Act (FAIS), Act No. 37 of 2002.

Prices are calculated and published on each working day, these prices are available on the Manager's website (www.stanlib.com) and in South African printed news media. This portfolio is valued at 15h00. Forward pricing is used. Investments and repurchases will receive the price of the same day if received prior to 15h00.

This portfolio is permitted to invest in foreign securities. Should the portfolio include any foreign securities these could expose the portfolio to any of the following risks: potential constraints on liquidity and the repatriation of funds; macroeconomic risks; political risks; foreign exchange risks; tax risks; settlement risks; and potential limitations on the availability of market information.

All performance returns and ranking figures quoted are shown in ZAR and are based on data sourced from Morningstar or Statpro and are as at 31 March 2024.

Annualised return figures are the compound annualised growth rate (CAGR) calculated from the cumulative return for the period being measured. These annualised returns provide an indication of the annual return achieved over the period had an investment been held for the entire period. Actual annual figures are available on request from the Manager.

Portfolio performance figures are calculated for the relevant class of the portfolio, for a lump sum investment, on a NAV-NAV basis, with income reinvested on the exdividend date. Individual investor performance may differ due to initial fees, actual investment date, date of reinvestment of income and dividend withholding tax. Portfolio performance accounts for all costs that contribute to the calculation of the cost ratios quoted, all returns quoted are after these costs have been accounted for.

Statistics - Positive Months: the number of individual 1 month periods during the specified time period where the return was not negative; Max Gain: the maximum gain in a trough-to-peak incline before a new trough is attained, quoted as the percentage between the trough and the peak. It is an indicator of upside risk over a specified time period (quoted for all periods of 1 year or longer); Max Drawdown: the maximum loss in a peak-to-trough decline before a new peak is attained, quoted as the percentage between the peak and the trough. It is an indicator of downside risk over a specified time period (quoted for periods of 1 year or longer, where no value is shown no loss was experienced); Highest and Lowest: the highest and the lowest 1 year return (%) that occurred during the specified time period (quoted for all relevant classes launched 1 year or more prior to current month end date).

Additional information about this product including, but not limited to, brochures, application forms and annual or quarterly reports, can be obtained free of charge, from the Manager and from the Manager's website (www.stanlib.com).

#### **Contact details**

## Manager

STANLIB Collective Investments (RF) (Pty) Limited Reg. No. 1969/003468/07

17 Melrose Boulevard, Melrose Arch, 2196

Telephone: 0860 123 003
Email: contact@stanlib.com
Website: www.stanlib.com

# Trustee

Standard Chartered Bank Reg. No. 2003/020177/10

Issue Date: 17 April 2024

2nd Floor, 115 West Street, Sandton, 2196

Telephone: +27 (0)11 217 6600

# **Investment Manager**

STANLIB Asset Management (Pty) Ltd An authorised financial services provider, FSP No. 719 Reg. No. 1969/002753/07

17 Melrose Boulevard, Melrose Arch, 2196

Telephone: +27 (0)11 448 6000 Website: www.stanlib.com